REVIEWED

By SLGFD at 10:23 am, Nov 09, 2021

TOWN OF ELKIN NORTH CAROLINA

BASIC FINANCIAL STATEMENTS

FOR THE YEAR ENDED JUNE 30, 2021

BASIC FINANCIAL STATEMENTS FOR THE YEAR ENDED JUNE 30, 2021

TABLE OF CONTENTS

<u>Exhibit</u>		Page
	Independent Auditor's Report	1-3
	Management's Discussion and Analysis	4-13
	Basic Financial Statements:	
A	Government-Wide Financial Statements: Statement of Net Position	14
В	Statement of Activities	15-16
C	Fund Financial Statements: Balance Sheet - Governmental Funds	17
D	Statement of Revenues, Expenditures, and Changes in Fund Balances - Governmental Funds	18
Е	Reconciliation of the Statement of Revenues, Expenditures, and Changes in Fund Balances - Governmental Funds	19
F	General Fund - Statement of Revenues, Expenditures, and Changes in Fund Balance - Budget and Actual	20
G	Statement of Net Position - Proprietary Fund	21
Н	Statement of Revenues, Expenses, and Changes in Fund Net Position - Proprietary Fund	22
I	Statement of Cash Flows - Proprietary Fund	23
J	Statement of Fiduciary Net Position - Custodial Fund	24
K	Statement of Changes in Fiduciary Net Position - Fiduciary Funds	25

BASIC FINANCIAL STATEMENTS FOR THE YEAR ENDED JUNE 30, 2021

TABLE OF CONTENTS

Schedule		Page
	Notes to the Financial Statements	26-62
A-1	Required Supplementary Information: Law Enforcement Officers' Special Separation Allowance - Schedule of Changes in Total Pension Liability	
	Last Five Fiscal Years	63
A-2	Law Enforcement Officers' Special Separation Allowance - Schedule of Total Pension Liability as a Percentage of Covered Employee Payroll	
	Last Five Fiscal Years	64
A-3	Other Post-Employment Benefits - Schedule of Changes in the Total OPEB Liability and Related Ratios Last Four Fiscal Years	65
A-4	Local Government Employees' Retirement System - Town's Proportionate Share of Net Pension Liability (Asset) Last Eight Fiscal Years	66-67
A-5	Local Government Employees' Retirement System - Town of Elkin's Contributions	
	Last Eight Fiscal Years	68-69
1	Supplemental Financial Data: General Fund - Schedule of Revenues, Expenditures,	50.54
	and Changes in Fund Balance - Budget and Actual	70-74
2	Major Capital Project Fund - Airport Capital Projects Ordinance Fund - Schedule of Revenues and Expenditures - Budget and Actual	75
3	Municipal Service District Fund - Schedule of Revenues, Expenditures, and Changes in Fund Balance - Budget and Actual	76
	Balance - Budget and Actual	7

BASIC FINANCIAL STATEMENTS FOR THE YEAR ENDED JUNE 30, 2021

TABLE OF CONTENTS

<u>Scheaule</u>		<u> Page</u>
	Supplemental Financial Data (continued):	
4	Water Fund -	
	Schedule of Revenues and Expenditures -	
	Budget and Actual (Non-GAAP)	77-78
5	Elkin Raw Water System Improvements -	
	Water Capital Project Fund	
	Schedule of Revenues and Expenditures -	
	Budget and Actual (Non-GAAP)	79
	Other Supplemental Data:	
6	Schedule of Ad Valorem Taxes Receivable	80
7	Analysis of Current Tax Levy	81
	Compliance Section:	
	Report on Internal Control Over Financial Reporting and	
	on Compliance and Other Matters Based on an Audit	
	of Financial Statements Performed in Accordance with	
	Government Auditing Standards	82-83
	Report on Compliance for Each Major State Program;	
	Report on Internal Control Over Compliance;	
	Required by the Uniform Guidance and	
	the State Single Audit Implementation Act	84-85
	Schedule of Findings, Responses, and Questioned Costs	86-89
	Corrective Action Plan	90-91
	Schedule of Prior Year Audit Findings	92
	Schedule of Expenditures of Federal and State Awards	93





"A Professional Association of Certified Public Accountants and Management Consultants"

Independent Auditor's Report

To the Honorable Mayor and Members of the Board of Commissioners Town of Elkin, North Carolina

Report on the Financial Statements

We have audited the accompanying financial statements of the governmental activities, the business-type activities, the aggregate discretely presented component units, each major fund, and the aggregate remaining fund information of the Town of Elkin, North Carolina, as of and for the year ended June 30, 2021, and the related notes to the financial statements, which collectively comprise the Town's basic financial statements as listed in the table of contents.

Management's Responsibility for the Financial Statements

Management is responsible for the preparation and fair presentation of these financial statements in accordance with accounting principles generally accepted in the United States of America; this includes the design, implementation, and maintenance of internal control relevant to the preparation and fair presentation of financial statements that are free from material misstatement, whether due to fraud or error.

Auditor's Responsibility

Our responsibility is to express opinions on these financial statements based on our audit. We did not audit the financial statements of the Yadkin Valley ABC Board or the Town of Elkin Tourism Development Authority. Those statements were audited by other auditors whose reports have been furnished to us and, our opinion, insofar as it relates to the amounts included for the Yadkin Valley ABC Board and the Town of Elkin Tourism Development Authority, is based solely on the reports of other auditors. We conducted our audit in accordance with auditing standards generally accepted in the United States of America and the standards applicable to financial audits contained in *Government Auditing Standards*, issued by the Comptroller General of the United States. Those standards require that we plan and perform the audit to obtain reasonable assurance about whether the financial statements are free from material misstatement. The financial statements of the Yadkin Valley ABC Board and the Town of Elkin Tourism Development Authority were not audited in accordance with *Government Auditing Standards*.

An audit involves performing procedures to obtain audit evidence about the amounts and disclosures in the financial statements. The procedures selected depend on the auditor's judgment, including the assessment of the risks of material misstatement of the financial statements, whether due to fraud or error. In making those risk assessments, the auditor considers internal control relevant to the entity's preparation and fair presentation of the financial statements in order to design audit procedures that are appropriate in the circumstances, but not for the purpose of expressing an opinion on the effectiveness of the entity's internal control. Accordingly, we express no such opinion. An audit also includes evaluating the appropriateness of accounting policies used and the reasonableness of significant accounting estimates made by management, as well as evaluating the overall presentation of the financial statements.

We believe that the audit evidence we have obtained is sufficient and appropriate to provide a basis for our audit opinions.

Opinions

In our opinion, based on our audit and the reports of other auditors, the financial statements referred to above present fairly, in all material respects, the respective financial position of the governmental activities, the business-type activities, the aggregate discretely presented component units, each major fund, and the aggregate remaining fund information of the Town of Elkin, North Carolina, as of June 30, 2021, and the respective changes in financial position, and, where applicable, cash flows thereof and the respective budgetary comparison for the General Fund for the year then ended in accordance with accounting principles generally accepted in the United States of America.

Emphasis of Matter

As discussed in Note 7 to the financial statements, effective July 1, 2020, the Town adopted new accounting guidance promulgated in GASB Statement No. 84, *Fiduciary Activities*. Our opinion is not modified with respect to this matter.

Other Matters

Required Supplementary Information

Accounting principles generally accepted in the United States of America require that the Management's Discussion and Analysis, the Law Enforcement Officers' Special Separation Allowance Schedules of the Changes in Total Pension Liability and Total Pension Liability as a Percentage of Covered Employee Payroll, the Other Post-Employment Benefits' Schedules of Changes in the Total OPEB Liability and Related Ratios, and the Local Government Employees' Retirement System's Schedules of the Proportionate Share of Net Pension Liability and Contributions be presented to supplement the basic financial statements. Such information, although not a part of the basic financial statements, is required by Governmental Accounting Standards Board who considers it to be an essential part of the financial reporting for placing the basic financial statements in an appropriate operational, economic, or historical context. We and the other auditors have applied certain limited procedures to the required supplementary information in accordance with auditing standards generally accepted in the United States of America, which consisted of inquiries of management about the methods of preparing the information and comparing the information for consistency with management's responses to our inquiries, the basic financial statements, and other knowledge we obtained during our audit of the basic financial statements. We do not express an opinion or provide any assurance on the information, because the limited procedures do not provide us with sufficient evidence to express an opinion or provide any assurance.

Supplementary and Other Information

Our audit was conducted for the purpose of forming opinions on the financial statements that collectively comprise the Town of Elkin's basic financial statements. The individual fund financial statements, budget and actual schedules, and other schedules, as well as the accompanying Schedule of Expenditures of Federal and State Awards, as required by Title 2 U.S. Code of Federal Regulations (CFR) Part 200, Uniform Administrative Requirements, Cost Principles, and Audit Requirements for Federal Awards and the State Single Audit Implementation Act are presented for purposes of additional analysis and are not a required part of the basic financial statements.

The individual fund financial statements, budget and actual schedules, other schedules, and the Schedule of Expenditures of Federal and State Awards are the responsibility of management and were derived from and relate directly to the underlying accounting and other records used to prepare the basic financial statements. Such information has been subjected to the auditing procedures applied in the audit of the basic financial statements and certain additional procedures, including comparing and reconciling such information directly to the underlying accounting and other records used to prepare the basic financial statements or to the basic financial statements themselves, and other additional procedures in accordance with auditing standards generally accepted in the United States of America by us and other auditors. In our opinion, based on our audit, the procedures performed as described above, and the reports of other auditors, the individual fund financial statements, budget and actual schedules, other schedules, and the Schedule of Expenditures of Federal and State Awards are fairly stated, in all material respects, in relation to the basic financial statements as a whole.

Other Reporting Required by Government Auditing Standards

In accordance with *Government Auditing Standards*, we have also issued our report dated October 27, 2021 on our consideration of the Town of Elkin's internal control over financial reporting and on our tests of its compliance with certain provisions of laws, regulations, contracts, and grant agreements and other matters. The purpose of that report is to describe the scope of our testing of internal control over financial reporting and compliance and the results of that testing, and not to provide an opinion on the effectiveness of the Town of Elkin's internal control over financial reporting or on compliance. That report is an integral part of an audit performed in accordance with *Government Auditing Standards* in considering the Town of Elkin's internal control over financial reporting and compliance.

Martin Starnes & Associates, CPAs, P.A.

Martin Starnes & associated, CPas, P.a.

Hickory, North Carolina

October 27, 2021



Management Discussion and Analysis

As management of the Town of Elkin, we offer readers of the Town of Elkin's financial statements this narrative overview and analysis of the financial activities of the Town of Elkin for the fiscal year ended June 30, 2021. We encourage readers to read the information presented here, in conjunction with additional information that we have furnished in the Town of Elkin's financial statements, which follow this narrative.

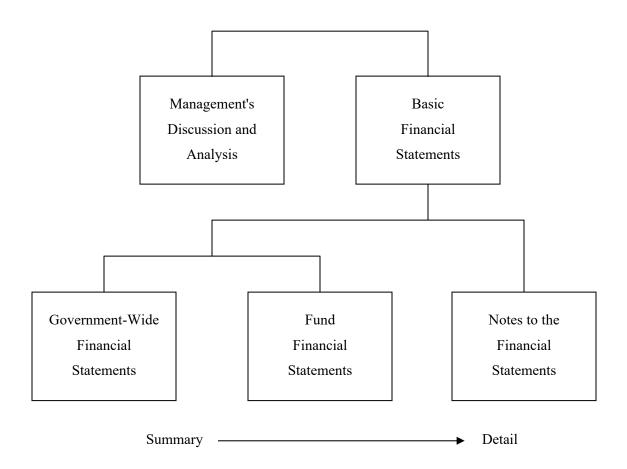
Financial Highlights

- The assets and deferred outflows of the Town of Elkin exceeded its liabilities and deferred inflows at the close of the fiscal year by \$17,764,117.
- As of the close of the current fiscal year, the Town of Elkin's governmental funds reported combined ending fund balances of \$4,862,068, with a net increase of \$1,198,645. Approximately 28% of this total amount, or \$1,355,911, is restricted.
- At the end of the current fiscal year, available fund balance for the General Fund was \$3,820,582, or 70%, of total General Fund expenditures and transfers out for the fiscal year.
- During the fiscal year, the Town implemented GASB Statement No. 84, *Fiduciary Activities*. The implementation of this standard resulted in a restatement of net position for the Town's one fiduciary fund.

Overview of the Financial Statements

This discussion and analysis are intended to serve as an introduction to the Town of Elkin's basic financial statements. The Town's basic financial statements consist of three components: 1) government-wide financial statements, 2) fund financial statements, and 3) notes to the financial statements (see Figure 1). The basic financial statements present two different views of the Town through the use of government-wide statements and fund financial statements. In addition to the basic financial statements, this report contains other supplemental information that will enhance the reader's understanding of the financial condition of the Town of Elkin.

Required Components of the Annual Financial Report Figure 1



Basic Financial Statements

The first two statements (Exhibits A and B) in the basic financial statements are the **government-wide financial statements**. They provide both short and long-term information about the Town's financial status.

The next statements (Exhibits C through K) are **fund financial statements**. These statements focus on the activities of the individual parts of the Town's government. These statements provide more detail than the government-wide statements. There are three parts to the fund financial statements: 1) the governmental funds statements; 2) the budgetary comparison statements; 3) the proprietary fund statements; and 4) fiduciary fund statements.

The next section of the basic financial statements is the **notes**. The notes to the financial statements explain in detail some of the data contained in those statements. Following the notes is the **required supplemental information**. This section contains funding information about the Town's pension plans. After the required supplemental information, **supplemental information** is provided to show details about the Town's individual funds. Budgetary information required by the General Statutes also can be found in this part of the statements.

Government-Wide Financial Statements

The government-wide financial statements are designed to provide the reader with a broad overview of the Town's finances, similar in format to a financial statement of a private-sector business. The government-wide statements provide short and long-term information about the Town of Elkin's financial status as a whole.

The two government-wide statements report the Town's net position and how they have changed. Net position is the difference between the Town's total assets and deferred outflows of resources and total liabilities and deferred inflows of resources. Measuring net position is one way to gauge the Town's financial condition.

The government-wide statements are divided into three categories: 1) governmental activities, 2) business-type activities, and 3) component units. The governmental activities include most of the Town's basic services, such as public safety, parks and recreation, and general administration. Property taxes and federal and state grant funds finance most of these activities. The business-type activities are those that the Town charges customers to provide. These include the water services offered by the Town of Elkin. The final category is the component units. Although legally separate from the Town of Elkin, the Elkin Board of Alcoholic Control is important to the Town of Elkin because the Town exercises control over the Board by appointing its members and because the Board is required to distribute its profits to the Town of Elkin. The Town of Elkin Tourism Development Authority is legally separate from the Town however the Town is financially accountable for the Board by appointing its members.

The government-wide financial statements are on Exhibits A and B of this report.

Fund Financial Statements

The fund financial statements (see Figure 1) provide a more detailed look at the most significant activities. A fund is a grouping of related accounts that is used to maintain control over resources that have been segregated for specific activities or objectives. The Town of Elkin, like all other governmental entities in North Carolina, uses fund accounting to ensure and reflect compliance (or non-compliance) with finance-related legal requirements, such as the General Statutes or the Town of Elkin's budget ordinance. All of the funds of the Town of Elkin can be divided into three categories: governmental funds, proprietary funds, and fiduciary funds.

Governmental Funds. Governmental funds are used to account for those functions reported as governmental activities in the government-wide financial statements. Most of the Town of Elkin's basic services are accounted for in governmental funds. These funds focus on how assets can readily be converted into cash flow in and out, and what monies are left at year-end that will be available for spending in the next year. Governmental funds are reported using an accounting method called *modified accrual accounting* that provides a short-term spending focus. As a result, the governmental fund financial statements give the reader a detailed short-term view that helps him or her determine if there are more or less financial resources available to finance the Town's programs. The relationship between government activities (reported in the Statement of Net Position and the Statement of Activities) and governmental funds is described in a reconciliation that is a part of the fund financial statements.

The Town of Elkin adopts an annual budget for its General Fund, as required by the General Statutes. The budget is a legally adopted document that incorporates input form the citizens of the Town, the management of the Town, and the decisions of the Board about which services to provide and how to pay for them. It also authorizes the Town of Elkin to obtain funds from identified sources to finance these current period activities. The budgetary statement provided for the General Fund demonstrates how well the Town complied with the budget ordinance and whether or not the Town succeeded in providing the services as planned when the budget was adopted. The budgetary comparison statement uses the budgetary basis of accounting and is presented using the same format, language, and classifications as the legal budget document. The statement shows four columns: 1) the original budget as adopted by the Board; 2) the final budget as amended by the Board; 3) the actual resources, charges to appropriations, and ending balances in the General Fund; and 4) the difference or variance between the final budget and the actual resources and charges. To account for the difference between the budgetary basis of accounting and the modified accrual basis, a reconciliation showing the differences in the reported activities is shown at the end of the budgetary statement.

Proprietary Funds. The Town of Elkin has one kind of proprietary fund - an enterprise fund. *Enterprise funds* are used to report the same functions presented as business-type activities in the government-wide financial statements. The Town of Elkin uses an enterprise fund to account for its water activity. This fund is the same as those functions shown in the business-type activities in the Statement of Net Position and the Statement of Activities.

Fiduciary Funds. Fiduciary funds are used to account for resources held for the benefit of parties outside the government. The Town of Elkin has one fiduciary fund, which is a custodial fund.

Notes to the Financial Statements. The notes provide additional information that is essential to a full understanding of the data provided in the government-wide and fund financial statements. The notes to the financial statements follow Exhibit K of this report.

Other Information. In addition to the basic financial statements and accompanying notes, this report includes certain required supplementary information concerning the Town of Elkin's progress in funding its obligation to provide pension benefits to its employees. Required supplementary information can be found following the notes to the financial statements.

Town of Elkin's Net Position

Figure 2

	Govern Activ		Busines Activ	ss-Type vities	To	otal
	2021	2020	2021	2020	2021	2020
Assets:						
Current and other assets	\$ 5,630,581	\$ 4,149,279	\$ 3,093,671	\$ 3,027,640	\$ 8,724,252	\$ 7,176,919
Capital assets, net	7,717,355	7,134,869	5,365,451	5,561,198	13,082,806	12,696,067
Total assets	13,347,936	11,284,148	8,459,122	8,588,838	21,807,058	19,872,986
Deferred Outflows of Resources	736,889	487,435	48,398	36,592	785,287	524,027
Liabilities:						
Long-term liabilities outstanding	1,709,333	1,379,720	2,268,580	2,473,962	3,977,913	3,853,682
Other liabilities	633,461	273,719	168,614	334,708	802,075	608,427
Total liabilities	2,342,794	1,653,439	2,437,194	2,808,670	4,779,988	4,462,109
Deferred Inflows of Resources	47,841	24,245	399	720	48,240	24,965
Net Position:						
Net investment in capital assets	7,648,287	6,998,334	3,873,721	3,986,594	11,522,008	10,984,928
Restricted	1,355,911	988,168	-	-	1,355,911	988,168
Unrestricted	2,689,992	2,107,397	2,196,206	1,829,446	4,886,198	3,936,843
Total net position	\$ 11,694,190	\$10,093,899	\$ 6,069,927	\$ 5,816,040	\$ 17,764,117	\$ 15,909,939

Government-Wide Financial Analysis

As noted earlier, net position may serve, over time, as one useful indicator of a government's financial condition. The assets and deferred outflows of resources of the Town of Elkin exceeded its liabilities and deferred inflows of resources by \$17,764,117 as of June 30, 2021. The Town of Elkin's net position increased by \$1,516,799 for the fiscal year ended June 30, 2021. However, the largest portion (65%) reflects the Town's investment in capital assets (e. g., land, buildings, machinery, and equipment), less any related debt still outstanding that was issued to acquire those items. The Town of Elkin uses these capital assets to provide services to citizens; consequently, these assets are not available for future spending. Although the Town of Elkin's investment in its capital assets is reported net of the outstanding related debt, the resources needed to repay that debt must be provided by other sources since the capital assets cannot be used to liquidate these liabilities. An additional portion of the Town of Elkin's net position, \$1,355,911, represents resources that are subject to external restrictions on how they may be used. The remaining balance of \$4,886,198 is unrestricted.

Town of Elkin's Changes in Net Position Figure 3

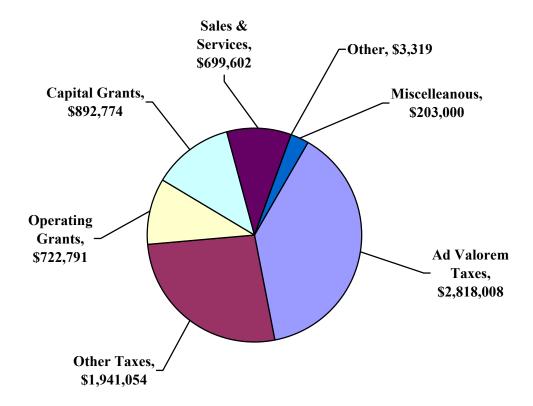
	Govern Activ			ss-Type vities	To	otal
	2021	2020	2021	2020	2021	2020
Revenues:						
Program revenues:						
Charges for services	\$ 699,602	\$ 417,126	\$ 1,426,844	\$ 1,368,926	\$ 2,126,446	\$ 1,786,052
Operating grants	722,791	614,755	61,674	53,447	784,465	668,202
Capital grants	892,774	1,421,414	-	-	892,774	1,421,414
General revenues:						
Property taxes	2,818,008	2,787,087	-	-	2,818,008	2,787,087
Other taxes	1,941,054	1,807,150	-	-	1,941,054	1,807,150
Other	3,319	94,896	2,044	7,145	5,363	102,041
Miscellaneous	203,000			<u> </u>	203,000	
Total revenues	7,280,548	7,142,428	1,490,562	1,429,518	8,568,110	8,571,946
Expenses:						
General government	1,471,381	2,108,658	-	-	1,471,381	2,108,658
Public safety	2,247,182	2,224,334	-	-	2,247,182	2,224,334
Transportation	1,050,506	932,816	-	-	1,050,506	932,816
Environmental protection	290,592	257,681	-	-	290,592	257,681
Cultural and recreational	954,738	1,050,642	-	-	954,738	1,050,642
Interest on long-term debt	3,237	4,798	-	-	3,237	4,798
Water			1,236,675	1,193,375	1,236,675	1,193,375
Total expenses	6,017,636	6,578,929	1,236,675	1,193,375	7,254,311	7,772,304
Change in net position	1,262,912	563,499	253,887	236,143	1,516,799	799,642
Net Position:						
Beginning of year - July 1	10,093,899	9,530,400	5,816,040	5,579,897	15,909,939	15,110,297
Restatement	337,379				337,379	
Beginning of year, as restated	10,431,278	9,530,400	5,816,040	5,579,897	16,247,318	15,110,297
End of year - June 30	\$ 11,694,190	\$10,093,899	\$ 6,069,927	\$ 5,816,040	\$ 17,764,117	\$ 15,909,939

Governmental Activities

Governmental activities increased the Town of Elkin's net position by \$1,262,192. The primary reason behind this increase is due to an increase in miscellaneous revenues.

During the year, the Town's governmental expenses were \$6,017,636, a decrease of \$561,293 from the prior year.

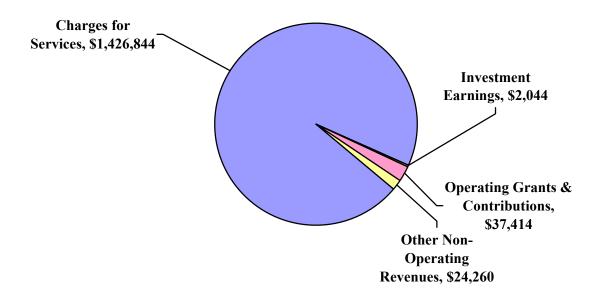
Revenues by Source for Governmental-Type Activities



Business-Type Activities

Business-type activities increased the Town of Elkin's net position by \$253,887. Charges for services in the Water Fund increased by \$57,918, or 4%, as compared to the preceding year. Most of the increase in net position is due to higher revenues in the current year for water operations.

Revenues by Source for Business-Type Activities



Financial Analysis of the Town's Funds

As noted earlier, the Town of Elkin uses fund accounting to ensure and demonstrate compliance with finance-related legal requirements.

Governmental Funds. The focus of the Town of Elkin's governmental funds is to provide information on near-term inflows, outflows, and balances of usable resources. Such information is useful in assessing the Town of Elkin's financing requirements.

The General Fund is the chief operating fund of the Town of Elkin. At the end of the current fiscal year, Town of Elkin's fund balance available in the General Fund was \$3,820,582, while total fund balance reached \$4,759,181. The Town currently has an available fund balance of 70% of General Fund expenditures and transfers out, while total fund balance represents 87% of the same amount.

General Fund Budgetary Highlights. During the fiscal year, the Town revised the budget at the end of the fiscal year. Generally, budget amendments fall into one of three categories: 1) amendments made to adjust the estimates that are used to prepare the original budget ordinance once exact information is available; 2) amendments made to recognize new funding amounts from external sources, such as federal and state grants; and 3) increases in appropriations that become necessary to maintain services. Total amendments to the General Fund increased expenditures by approximately \$777,339 (15%). Amendments were necessary due to conservatism used in compiling the original budget.

Proprietary Funds. The Town of Elkin's proprietary funds provide the same type of information found in the government-wide statements, but in more detail. Unrestricted net position of the Water Fund at the end of the fiscal year amounted to \$2,196,206. This represents an increase of \$253,887 from the prior year.

Capital Asset and Debt Administration

Capital Assets. The Town of Elkin's investment in capital assets for its governmental and business-type activities as of June 30, 2021 totals \$13,082,806 (net of accumulated depreciation). These assets include buildings, construction in progress, other improvements, land and land improvements, machinery and equipment, and vehicles.

Major capital asset transactions during the year include the following additions. There were routine disposals of buildings and improvements, land improvements, equipment, and vehicles in the amount of \$130,902.

- Fire Department equipment
- Police Department equipment

Town of Elkin's Capital Assets (net of depreciation)

Figure 4

	Govern Activ			ss-Type vities	Total		
	2021	2020	2021	2020	2021	2020	
Land	\$ 2,039,504	\$ 1,466,492	\$ 128,359	\$ 128,359	\$ 2,167,863	\$ 1,594,851	
Construction in progress	342,823	1,573,299	-	-	342,823	1,573,299	
Buildings and improvements	6,072,749	6,061,175	9,493,616	9,434,330	15,566,365	15,495,505	
Land improvements	4,338,332	2,919,838	-	-	4,338,332	2,919,838	
Equipment	3,060,760	3,009,764	-	-	3,060,760	3,009,764	
Vehicles	2,278,938	2,263,727	-	-	2,278,938	2,263,727	
Less accumulated depreciation	(10,415,751)	(10,159,426)	(4,256,524)	(4,001,491)	(14,672,275)	(14,160,917)	
Total	\$ 7,717,355	\$ 7,134,869	\$ 5,365,451	\$ 5,561,198	\$ 13,082,806	\$12,696,067	

Town of Elkin's Outstanding Debt

Figure 5

	Govern	men	tal		Busine	ss-	Гуре				
	 Activities			Activities				Total			
	 2021		2020		2021		2020		2021		2020
Installment purchases	\$ 69,068	\$	136,535	\$	2,166,831	\$	2,394,915	\$	2,235,899	\$	2,531,450

The Town of Elkin's total long-term obligations decreased by \$295,551 (12%) during the past fiscal year due to paying off the Waste Treatment Improvement project in 2020.

North Carolina General Statutes limit the amount of general obligation debt that a unit of government can issue to 8% of the total assessed value of taxable property located within that government's boundaries. The legal debt margin for the Town of Elkin is \$40,710,947.

Economic Factors and Next Year's Budgets and Rates

The following key economic indicators reflect the growth and prosperity of the Town.

- Sales tax revenues have seen substantial growth and water and sewer revenues continue a steady increase due to commercial development in the area. Tourism and related business remain a primary driver for the Town's economy.
- During the fiscal year, the state and the nation were affected by the spread of a coronavirus. The federal government along with state and local governments implemented a variety of efforts aimed at preventing the spread of COVID-19, and there was significant volatility on the global economy. The Town of Elkin continues to stay in front of revenues and review expenditures for ways to balance shortfalls, if needed.

Budget Highlights for the Fiscal Year Ending June 30, 2022

Governmental Activities. Total General Fund expenditures for fiscal year 2022 are projected at \$5,528,948, which is an increase of \$201,555, or 4%, over the fiscal year 2021 original budget. Due to the unprecedented nature of the COVID-19 pandemic, the revenue forecast was produced with great uncertainty, which reflects more conservative expectations, and staff has made every effort to reduce expenditures in all departments.

Business-Type Activities. Water volume is projected to remain relatively steady for FY 2022. Total Water Fund expenditures for fiscal year 2022 are projected at \$1,444,622, which is a decrease of \$58,975, or 4%, over the fiscal year 2021 original budget.

Requests for Information

This financial report is designed to provide a general overview of the Town of Elkin's finances and to demonstrate the Town's accountability for the money it receives. Questions concerning any information provided in this report, or requests for additional information, should be addressed to the Town Manager, P.O. Box 857, Elkin, North Carolina 28621 or by calling (336) 258-8900.

STATEMENT OF NET POSITION JUNE 30, 2021

	P	rimary Governmen	Component Units		
	Governmental Activities	Business-Type Activities	Total	Yadkin Valley ABC Board	Town of Elkin TDA
Assets:					
Current assets:					
Cash and cash equivalents	\$ 4,114,889	\$ 1,984,713		\$ 669,733	\$ 76,838
Taxes receivable, net	126,489	-	126,489	-	-
Accounts receivable, net	35,188	233,631	268,819	-	16,011
Due from other governments	931,638	15,584	947,222	-	-
Due from component unit	10,623	-	10,623	-	-
Inventories	-	135,522	135,522	146,942	-
Prepaid items	7,256	657	7,913	1,756	-
Restricted cash and cash equivalents	170,123	48,463	218,586		
Total current assets	5,396,206	2,418,570	7,814,776	818,431	92,849
Non-current assets: Note receivable	234,375	675,101	909,476		
Capital assets:					
Land, non-depreciable improvements,					
and construction in progress	2,382,327	128,359	2,510,686	-	-
Other capital assets, net of depreciation	5,335,028	5,237,092	10,572,120	1,199,570	
Total capital assets	7,717,355	5,365,451	13,082,806	1,199,570	
Total assets	13,347,936	8,459,122	21,807,058	2,018,001	92,849
Deferred Outflows of Resources:					
Pension deferrals	701,480	48,398	749,878	37,676	-
OPEB deferrals	35,409		35,409		
Total deferred outflows of resources	736,889	48,398	785,287	37,676	
Liabilities:					
Current liabilities:					
Accounts payable and accrued liabilities	633,001	97,745	730,746	234,400	23,069
Due to primary government	· -	-	-	10,623	-
Accrued interest payable	-	18,748	18,748	-	-
Liabilities to be paid from restricted assets:					
Advances from grantors	460	-	460	-	-
Customer deposits	-	48,463	48,463	-	-
Prepaid fees	-	3,658	3,658	_	-
Total current liabilities	633,461	168,614	802,075	245,023	23,069
Long-term liabilities:					
Total pension liability (LEOSSA)	401,279		401,279		
Net pension obligation (LGERS)	944,843	82,160	1,027,003	51,815	-
Total OPEB liability	48,193	82,100	48,193	31,613	-
Due within one year	192,043	159,152	351,195	77,125	-
Due in more than one year	122,975	2,027,268	2,150,243	378,700	
Total long-term liabilities	1,709,333	2,268,580	3,977,913	507,640	
Total liabilities	2,342,794	2,437,194	4,779,988	752,663	23,069
Deferred Inflows of Resources:	2,342,794	2,437,194	4,779,900	732,003	23,009
Prepaid taxes	3,025	_	3,025	_	_
Pension deferrals	42,785	399	43,184	131	_
OPEB deferrals	2,031	-	2,031	-	_
Total deferred inflows of resources	47,841	399	48,240	131	
Net Position:					
Net investment in capital assets	7,648,287	3,873,721	11,522,008	743,745	_
Restricted for:	,,,,,,,,,,,,,,,,,,,,,,,,,,,,,,,,,,,,,,,	-,-,-,-	,,	, ,,,,,,,	
Stabilization by state statute	1,186,248	_	1,186,248	_	16,011
Transportation	90,998	_	90,998	_	
Public safety	14,913	_	14,913	_	_
Cultural and recreational	63,752	-	63,752	-	_
Working capital	03,732	-	65,732	88,374	-
Tourism development	-	-	-	00,3/4	53,769
Unrestricted	2,689,992	2,196,206	4,886,198	470,764	33,769
					e (0.700
Total net position	\$ 11,694,190	\$ 6,069,927	\$ 17,764,117	\$ 1,302,883	\$ 69,780

The accompanying notes are an integral part of the financial statements.

STATEMENT OF ACTIVITIES FOR THE YEAR ENDED JUNE 30, 2021

		es			
	Expenses		Charges for Services	Operating Grants and Contributions	Capital Grants and Contributions
Functions/Programs:					
Primary Government:					
Governmental Activities:					
General government \$	1,471,3	81 \$	8,064	\$ 251,762	\$ -
Public safety	2,247,1	82	4,190	53,120	-
Transportation	1,050,5	06	219,114	283,204	892,774
Environmental protection	290,5	92	329,528	-	-
Cultural and recreational	954,7	38	138,706	108,490	-
Economic and physical development		-	-	26,215	-
Interest on long-term debt	3,2	<u> 37</u>			
Total governmental activities	6,017,6	36	699,602	722,791	892,774
Business-Type Activities:					
Water _	1,236,6	75	1,426,844	61,674	
Total primary government	7,254,3	11 \$	2,126,446	\$ 784,465	\$ 892,774
Component Units:					
Yadkin Valley ABC Board \$	2,818,1	53 \$	2,975,129	\$ -	\$ -
Town of Elkin TDA	177,5	71			
Total component units	2,995,7	24 \$	2,975,129	\$ -	\$ -

STATEMENT OF ACTIVITIES FOR THE YEAR ENDED JUNE 30, 2021

	Net (Expense) Revenue and Changes in Net Position					
	Primary C	Government		Compon	nent Units	
	Governmental Activities	Business-Type Activities	Total	Yadkin Valley ABC Board	Town of Elkin TDA	
Functions/Programs:						
Primary Government:						
Governmental Activities:						
General government	\$ (1,211,555)	\$ -	\$ (1,211,555)	\$ -	\$ -	
Public safety	(2,189,872)	-	(2,189,872)	-	-	
Transportation	344,586	-	344,586	-	-	
Environmental protection	38,936	-	38,936	-	-	
Cultural and recreational	(707,542)	-	(707,542)	-	-	
Economic and physical development	26,215	-	26,215	-	-	
Interest on long-term debt	(3,237)	-	(3,237)	-	-	
Total governmental activities	(3,702,469)		(3,702,469)			
Business-Type Activities:						
Water		251,843	251,843			
Total primary government	(3,702,469)	251,843	(3,450,626)			
Component Units:						
Yadkin Valley ABC Board				156,976	-	
Town of Elkin TDA					(177,571)	
Total component units				156,976	(177,571)	
General Revenues:						
Taxes:						
Property taxes, levied for general purpose	2,818,008	-	2,818,008	-	-	
Local option sales tax	1,368,970	-	1,368,970	-	-	
Franchise tax	400,062	-	400,062	-	-	
Other taxes	172,022	-	172,022	-	-	
Unrestricted investment earnings	3,319	2,044	5,363	1,170	-	
Occupancy tax	-	-	-	-	154,257	
Miscellaneous	203,000		203,000	547	20,066	
Total general revenues	4,965,381	2,044	4,967,425	1,717	174,323	
Change in net position	1,262,912	253,887	1,516,799	158,693	(3,248)	
Net Position:						
Beginning of year - July 1	10,093,899	5,816,040	15,909,939	1,144,190	73,028	
Restatement	337,379		337,379		<u>-</u>	
Beginning of year, as restated	10,431,278	5,816,040	16,247,318	1,144,190	73,028	
Ending of year - June 30	\$ 11,694,190	\$ 6,069,927	\$ 17,764,117	\$ 1,302,883	\$ 69,780	

BALANCE SHEET GOVERNMENTAL FUNDS JUNE 30, 2021

	M		Iajor	Nonmajor	_	
		General Fund	Airport Capital Projects Ordinance Fund	Other Governmental Funds	Total Governmental Funds	
Assets: Cash and cash equivalents	\$	4,069,903	29,996	14,990	\$ 4,114,889	
Cash and cash equivalents Cash and cash equivalents - restricted	Þ	170,123	29,990	14,990	170,123	
Taxes receivable, net		125,271	-	1,218	126,489	
Accounts receivable, net		35,188	-	-	35,188	
Note receivable Prepaid items		234,375 7,256	-	-	234,375 7,256	
Due from other governments		442,358	488,097	1,183	931,638	
Due from component unit	•	10,623	\$ 518,093	\$ 17,391	10,623	
Total assets	\$	5,095,097	\$ 518,093	\$ 17,391	\$ 5,630,581	
Liabilities, Deferred Inflows of Resources, and Fund Balances: Liabilities:						
Accounts payable and accrued liabilities	\$	207,160	425,382	\$ 459	\$ 633,001	
Liabilities to be paid from resricted assets: Advances from grantors		460	-	-	460	
Total liabilities		207,620	425,382	459	633,461	
Deferred Inflows of Resources:						
Prepaid taxes		3,025	-	-	3,025	
Grants receivable		-	5,538	-	5,538	
Property taxes receivable Total deferred inflows of resources		125,271 128,296	5,538	1,218 1,218	126,489 135,052	
Fund Balances:	_	120,2>0	3,000		130,002	
Non-spendable:						
Prepaid items		7,256	-	-	7,256	
Long-term receivable Restricted for:		234,375	-	-	234,375	
Stabilization by state statute		696,968	488,097	1,183	1,186,248	
Transportation		90,998	-	-	90,998	
Cultural and recreational Public safety		63,752 14,913	-	-	63,752 14,913	
Committed for:		14,913	_	_	14,913	
General government		301,136	-	-	301,136	
Economic and physical development Unassigned		3,349,783	(400,924)	14,531	14,531 2,948,859	
Total fund balances		4,759,181	87,173	15,714	4,862,068	
Total liabilities, deferred inflows of resources,						
and fund balances	\$	5,095,097	\$ 518,093	\$ 17,391		
Amounts reported for governmental activities in the Statement of Net Position (Exhibit A) are						
Capital assets used in governmental activities are not financial resources and, therefore, are no	ot reporte	ed in the funds.			7,717,355	
Net pension obligation - LGERS					(944,843)	
Total pension liability - LEOSSA					(401,279)	
Total OPEB liability					(48,193)	
Deferred outflows of resources related to pensions					701,480	
Deferred outflows of resources related to OPEB					35,409	
Deferred inflows of resources for taxes receivable and unavailable revenues					132,027	
Deferred inflows of resources related to pensions					(42,785)	
Deferred inflows of resources related to OPEB					(2,031)	
Some liabilities are not due and payable in the current period and, therefore, are not reported	in the fun	nds.			(315,018)	
Net position of governmental activities					\$ 11,694,190	

The accompanying notes are an integral part of the financial statements.

STATEMENT OF REVENUES, EXPENDITURES, AND CHANGES IN FUND BALANCES - GOVERNMENTAL FUNDS FOR THE YEAR ENDED JUNE 30, 2021

		Major			Nonmajor	
		General Fund	Airport Capital Projects Ordinance Fund	(Other Governmental Funds	 Total
Revenues:						
Ad valorem taxes	\$	2,833,116	\$ -	\$	13,102	\$ 2,846,218
Other taxes and licenses		9,266	-		-	9,266
Unrestricted intergovernmental		1,931,788	-		-	1,931,788
Restricted intergovernmental		582,774	532,294		23,668	1,138,736
Sales and services		687,348	-		-	687,348
Permits and fees		12,254	-		-	12,254
Investment earnings		3,319	-		-	3,319
Miscellaneous		524,360			2,547	 526,907
Total revenues	_	6,584,225	532,294	_	39,317	 7,155,836
Expenditures:						
Current: General government		1,279,270				1,279,270
Public safety		2,185,345	-		-	2,185,345
Transportation		737,279	-		-	737,279
Environmental protection		246,604	_		39,164	285,768
Cultural and recreational		844,674	_		37,104	844,674
Debt service:		044,074				077,077
Principal		67,467	_		_	67,467
Interest and other charges		3,237	_		_	3,237
Capital outlay		-	554,151		_	554,151
Total expenditures	_	5,363,876	554,151	_	39,164	 5,957,191
Revenues over (under) expenditures		1,220,349	(21,857)) _	153	 1,198,645
Other Financing Sources (Uses):						
Transfers to capital project funds		(83,049)	-		-	(83,049)
Transfers to General Fund			83,049			 83,049
Total other financing sources (uses)	_	(83,049)	83,049	_		 <u>-</u>
Net change in fund balances		1,137,300	61,192	_	153	 1,198,645
Fund Balances:						
Beginning of year - July 1		3,371,881	25,981		15,561	3,413,423
Restatement	_	250,000		_		 250,000
Beginning of year - July 1, as restated	_	3,621,881	25,981	_	15,561	 3,663,423
End of year - June 30	\$	4,759,181	\$ 87,173	\$	15,714	\$ 4,862,068

 $\label{the accompanying notes are an integral part of the financial statements.$

RECONCILIATION OF THE STATEMENT OF REVENUES, EXPENDITURES, CHANGES IN FUND BALANCES - GOVERNMENTAL FUNDS TO THE STATEMENT OF ACTIVITIES FOR THE YEAR ENDED JUNE 30, 2021

Amounts reported for governmental activities in the Statement of Activities (Exhibit B) are different because:

Net changes in fund balances - total governmental funds \$ 1,198,645

Governmental funds report capital outlay as expenditures. However, in the Statement of Activities, the cost of those assets is allocated over their estimated useful lives and reported as depreciation expense. This is the amount by which capital outlays exceeded depreciation in the current period.

Capital outlay	766,713
Donation of capital assets	203,000
Depreciation	(724,606)

Revenues in the Statement of Activities that do not provide current financial resources are not reported as revenues/expenditures in the funds. (78,288)

The issuance of long-term debt provides current financial resources to governmental funds, while the repayment of the principal of long-term debt consumes the current financial resources of governmental funds. Neither transaction has any effect on net position.

Principal repayments 67,467

Some expenses reported in the Statement of Activities do not require the use of financial resources and, therefore, are not reported as expenditures in governmental funds.

Compensated absences	(37,528)
Pension expense - LEOSSA	(35,739)
Pension expense - LGERS	(124,754)
OPEB plan expense	28,002

Total changes in net position of governmental activities \$\\ \\$ 1,262,912

GENERAL FUND STATEMENT OF REVENUES, EXPENDITURES, AND CHANGES IN FUND BALANCE - BUDGET AND ACTUAL FOR THE YEAR ENDED JUNE 30, 2021

	Budgeted Amounts				Variance with Final Budget		
		Original		Final	Actual		ver/Under_
Revenues:					 		_
Ad valorem taxes	\$	2,681,145	\$	2,681,145	\$ 2,833,116	\$	151,971
Other taxes and licenses		7,285		7,285	9,266		1,981
Unrestricted intergovernmental		1,613,480		1,613,480	1,931,788		318,308
Restricted intergovernmental		357,665		606,352	582,774		(23,578)
Sales and services		545,964		744,014	687,348		(56,666)
Permits and fees		5,042		5,042	12,254		7,212
Investment earnings		25,729		25,729	3,319		(22,410)
Miscellaneous		91,083		439,896	524,360		84,464
Total revenues		5,327,393		6,122,943	 6,584,225		461,282
Expenditures:							
Current:							
General government		1,260,897		1,408,415	1,279,270		129,145
Public safety		2,182,932		2,449,007	2,185,345		263,662
Transportation		647,210		944,586	737,279		207,307
Environmental protection		323,699		253,699	246,604		7,095
Cultural and recreational		836,951		973,321	844,674		128,647
Debt service:							
Principal		67,467		67,467	67,467		-
Interest and other charges		3,237		3,237	3,237		
Total expenditures		5,322,393		6,099,732	 5,363,876		735,856
Revenues over (under) expenditures		5,000		23,211	 1,220,349		1,197,138
Other Financing Sources (Uses):							
Transfers to capital projects		(5,000)		(288,049)	(83,049)		205,000
Appropriated fund balance	_			264,838	 		(264,838)
Total other financing sources (uses)		(5,000)		(23,211)	 (83,049)		(59,838)
Net change in fund balance	\$		\$		1,137,300	\$	1,137,300
Fund Balance:							
Beginning of year - July 1					3,371,881		
Restatement					250,000		
Beginning of year - July 1, as restated					3,621,881		
End of year - June 30					\$ 4,759,181		
The accompanying notes are an integral part of	the finar	ncial statements	,				

STATEMENT OF NET POSITION PROPRIETARY FUND JUNE 30, 2021

	Enterprise Fund	
	Water Fund	
Assets: Current assets:		
Cash and cash equivalents	\$ 1,984,713	
Accounts receivable trade, net	233,631	
Due from other governments	15,584	
Prepaid expenses	657	
Inventories	135,522	
Restricted cash and cash equivalents	48,463	
Total current assets	2,418,570	
Non-current assets:		
Note receivable	675,101	
Capital assets:		
Land, non-depreciable improvements, and construction in progress	128,359	
Other capital assets, net of depreciation Total capital assets, net	5,237,092 5,365,451	
Total assets	8,459,122	
Total assets	0,737,122	
Deferred Outflows of Resources:	49.209	
Pension deferrals	48,398	
Liabilities:		
Current liabilities:		
Accounts payable and accrued liabilities	97,745	
Accrued interest payable	18,748	
Installment purchase notes	149,357	
Compensated absences Prepaid fees	9,795	
Liabilities to be paid from restricted assets:	3,658	
Customer deposits	48,463	
Total current liabilities	327,766	
Non-current liabilities:		
Installment purchase notes	2,017,474	
Net pension liability	82,160	
Compensated absences	9,794	
Total non-current liabilities	2,109,428	
Total liabilities	2,437,194	
Deferred Inflows of Resources:		
Pension deferrals	399	
Net Position:		
Net investment in capital assets	3,873,721	
Unrestricted	2,196,206	
Total net position	\$ 6,069,927	
· · · · · · · · · · · · · · · · · ·	, , ,	

The accompanying notes are an integral part of the financial statements.

STATEMENT OF REVENUES, EXPENSES, AND CHANGES IN FUND NET POSITION - PROPRIETARY FUND FOR THE YEAR ENDED JUNE 30, 2021

	Enterprise Fund
	Water Fund
Operating Revenues:	
Charges for sales and services	\$ 1,426,844
Other operating revenues	37,414
Total operating revenues	1,464,258
Operating Expenses:	
Non-departmental	15,717
Administration	98,629
Water operations	816,525
Depreciation	255,033
Total operating expenses	1,185,904
Operating income (loss)	278,354
Non-Operating Revenues (Expenses):	
Investment earnings	2,044
Interest expense	(50,771)
Other non-operating revenue	24,260
Total non-operating revenues (expenses)	(24,467)
Change in net position	253,887
Net Position:	
Beginning of year - July 1	5,816,040
End of year - June 30	\$ 6,069,927

STATEMENT OF CASH FLOWS PROPRIETARY FUND FOR THE YEAR ENDED JUNE 30, 2021

	Enterprise Fund
	Water Fund
Cash Flows from Operating Activities: Cash received from customers Cash paid for goods and services Cash paid to or on behalf of employees for services Customer deposits received (paid) Other operating revenues Net cash provided (used) by operating activities	\$ 1,376,177 (778,126) (275,879) (495) 182,624 504,301
Cash Flows from Capital and Related Financing Activities: Acquisition and construction of capital assets Long-term debt reimbursement from YVSA Principal payments on long-term debt Interest payments on long-term debt Net cash provided (used) by capital and related financing activities	(59,286) 24,260 (228,084) (52,998) (316,108)
Cash Flows from Investing Activities: Investment earnings	2,044
Net increase (decrease) in cash and cash equivalents	190,237
Cash and Cash Equivalents: Beginning of year - July 1	1,842,939
End of year - June 30	\$ 2,033,176
Reconciliation of Operating Income (Loss) to Net Cash Provided (Used) by Operating Activities: Operating income (loss) Adjustments to reconcile operating income (loss) to net cash	\$ 278,354
provided (used) by operating activities: Depreciation and amortization Changes in assets and liabilities:	255,033
(Increase) decrease in accounts receivable (Increase) decrease in notes receivable (Increase) decrease in prepaid expenses (Increase) decrease in inventories (Increase) decrease in deferred outflows- LGERS Increase (decrease) in net pension liability- LGERS Increase (decrease) in deferred inflows- LGERS Increase (decrease) in accounts payable and accrued liabilities Increase (decrease) in customer deposits	(22,191) 145,210 (657) 1,844 (11,806) 22,976 (321) (163,372) (495)
Increase (decrease) in compensated absences	(274)
Net cash provided (used) by operating activities	\$ 504,301

The accompanying notes are an integral part of the financial statements.

STATEMENT OF FIDUCIARY NET POSITION FIDUCIARY FUND JUNE 30, 2021

		Custodial Fund	
Assets:			
Cash and cash equivalents	\$	25,873	
Net Position:			
Restricted for:			
Individuals, organizations and other governments	<u>\$</u>	25,873	

STATEMENT OF CHANGES IN FIDUCIARY NET POSITION FIDUCIARY FUNDS FOR THE YEAR ENDED JUNE 30, 2021

	Custodial Fund
Additions:	
Investment earnings	<u>\$ 85</u>
Deductions:	
Benefit payments	9,600
Administrative expense	44
Total deductions	9,644
Net increase (decrease) in fiduciary net position	(9,559)
Net Position:	
Net position - beginning, as previously reported	-
Prior period adjustment - change in accounting principle	35,432
Net position - beginning, as restated	35,432
Net position - ending	\$ 25,873

NOTES TO THE FINANCIAL STATEMENTS FOR THE YEAR ENDED JUNE 30, 2021

1. Summary of Significant Accounting Policies

The accounting policies of the Town of Elkin (the "Town") and its discretely presented component units conform to generally accepted accounting principles as applicable to governments. The following is a summary of the more significant accounting policies:

A. Reporting Entity

The Town is located in Surry County and Wilkes County in the northwestern section of the Piedmont Area of North Carolina at the Foothills of the Blue Ridge Mountains and has a population of approximately 4,000.

The Town is a municipal corporation, which is governed by an elected Mayor and a five-member Council. The Town maintains its own police and fire departments. In addition, the Town operates water utilities for the incorporated area and water utilities for the immediate surrounding area on a limited basis. As required by generally accepted accounting principles, these financial statements present the Town and its component units, the Yadkin Valley ABC Board, a legally separate entity for which the Town is financially accountable, along with the Town of Elkin Tourism Development Authority. These component units are discretely presented in separate columns in the Town's financial statements in order to emphasize they are legally separate from the Town.

Yadkin Valley ABC Board

The Board was established by resolutions of the Towns of Elkin and Jonesville. Effective July 1, 2015 the Elkin ABC Board, which was established on May 3, 1982, merged into the newly formed Yadkin Valley ABC Board, which would serve the towns of Elkin and Jonesville. The Towns' governing bodies appoint the ABC Board. Complete financial statements for the ABC Board may be obtained from the entity's administrative office at 612 CC Camp Rd., Elkin, North Carolina 28621.

Town of Elkin Tourism Development Authority

The members of the Town of Elkin Tourism Development Authority's (the "TDA") governing board are appointed by the Town Council. In accordance with state law (S.L. 1998-112), the purpose of the TDA is to promote travel, tourism, and corporate travel in the Town, sponsor tourist-related events and activities in the district, and finance tourist-related capital projects in the Town. Complete financial statements for the TDA may be obtained from the entity's administrative office at 226 North Bridge Street, Elkin, North Carolina 28621.

NOTES TO THE FINANCIAL STATEMENTS FOR THE YEAR ENDED JUNE 30, 2021

B. Basis of Presentation

Government-Wide Statements. The Statement of Net Position and the Statement of Activities display information about the primary government and its component units. These statements include the financial activities of the overall government except fiduciary activities. Eliminations have been made to minimize the double counting of internal activities. These statements distinguish between the governmental and business-type activities of the Town. Governmental activities generally are financed through taxes, intergovernmental revenues, and other non-exchange transactions. Business-type activities are financed in whole, or in part, by fees charged to external parties.

The Statement of Activities presents a comparison between direct expenses and program revenues for the different business-type activities of the Town and for each function of the Town's governmental activities. Direct expenses are those that are specifically associated with a program or function and, therefore, are clearly identifiable to a particular function. Indirect expense allocations that have been made in the funds have been reversed for the Statement of Activities. Program revenues include (a) fees and charges paid by the recipients of goods or services offered by the programs, and (b) grants and contributions that are restricted to meeting the operational or capital requirements of a particular program. Revenues that are not classified as program revenues, including all taxes, are presented as general revenues.

Fund Financial Statements. The fund financial statements provide information about the Town's funds. Separate statements for each fund category - governmental, proprietary, and fiduciary - are presented. The emphasis of fund financial statements is on major governmental and enterprise funds, each displayed in a separate column. All remaining governmental and enterprise funds are aggregated and reported as nonmajor funds.

Proprietary fund operating revenues, such as charges for services, result from exchange transactions associated with the principal activity of the fund. Exchange transactions are those in which each party receives and gives up essentially equal values. Non-operating revenues, such as subsidies and investment earnings, result from non-exchange transactions or ancillary activities.

The Town reports the following major governmental funds:

General Fund. The General Fund is the general operating fund of the Town. It is used to account for all financial resources except those required to be accounted for in another fund. The primary revenue sources are ad valorem taxes, federal and state grants, and various other taxes and licenses. The primary expenditures are for public safety, transportation, environmental protection, cultural and recreational, and general government services.

Airport Capital Projects Ordinance Fund. This fund accounts for the financial resources to be used for various airport construction and improvement projects.

NOTES TO THE FINANCIAL STATEMENTS FOR THE YEAR ENDED JUNE 30, 2021

The Town reports the following nonmajor governmental fund:

Municipal Service District Fund. This fund is a special revenue fund, which accounts for the receipt and expenditure of tax revenues levied for the Municipal Service District, a special tax district.

The Town reports the following major enterprise funds:

Water Fund. This fund is used to account for the Town's water operations. The Elkin Raw Water System Improvements Capital Project Fund is consolidated into the Water Fund for financial reporting purposes. The budgetary comparison for the Elkin Raw Water System Improvements Capital Project Fund has been included in the supplemental information.

The Town reports the following fund types:

Custodial Funds – Custodial funds are used to report fiduciary activities that are not required to be reported in pension (and other employee benefit) trust funds, investment trust funds, or private purpose trust funds. Custodial funds are used to account for assets the Town holds on behalf of others that meet certain criteria. The Town maintains the following custodial fund: The Firefighter's Retirement Fund, which accounts for the Town's Firefighter's Supplemental Retirement and Relief Plan.

C. Measurement Focus and Basis of Accounting

In accordance with North Carolina General Statutes, all funds of the Town are maintained during the year using the modified accrual basis of accounting.

Government-Wide, Proprietary and Fiduciary Fund Financial Statements. The government-wide, proprietary, and fiduciary fund financial statements are reported using the economic resources measurement focus and the accrual basis of accounting. Revenues are recorded when earned and expenses are recorded at the time liabilities are incurred, regardless of when the related cash flows take place. Non-exchange transactions, in which the Town gives (or receives) value without directly receiving (or giving) equal value in exchange, include property taxes, grants, and donations. On an accrual basis, revenue from property taxes is recognized in the fiscal year for which the taxes are levied. Revenue from grants and donations is recognized in the fiscal year in which all eligibility requirements have been satisfied.

Amounts reported as program revenues include (1) charges to customers or applicants for goods, services, or privileges provided; (2) operating grants and contributions; and (3) capital grants and contributions, including special assessments. Internally dedicated resources are reported as general revenues rather than as program revenues. Likewise, general revenues include all taxes.

NOTES TO THE FINANCIAL STATEMENTS FOR THE YEAR ENDED JUNE 30, 2021

Proprietary funds distinguish operating revenues and expenses from non-operating items. Operating revenues and expenses generally result from providing services and producing and delivering goods in connection with a proprietary fund's principal ongoing operations. The principal operating revenues of the Town's enterprise funds are charges to customers for sales and services. Operating expenses for enterprise funds include the cost of sales and services, administrative expenses, and depreciation on capital assets. All revenues and expenses not meeting this definition are reported as non-operating revenues and expenses.

Governmental Fund Financial Statements. Governmental funds are reported using the current financial resources measurement focus and the modified accrual basis of accounting. Under this method, revenues are recognized when measurable and available. Expenditures are recorded when the related fund liability is incurred, except for principal and interest on general long-term debt, claims and judgments, and compensated absences, which are recognized as expenditures to the extent they have matured. General capital asset acquisitions are reported as expenditures in governmental funds. Proceeds of general long-term debt and acquisitions under installment purchase agreements are reported as other financing sources.

The Town considers all revenues available if they are collected within 90 days after year-end, except for property taxes. Ad valorem taxes receivable are not accrued as revenue because the amount is not susceptible to accrual. At June 30, taxes receivable for property other than motor vehicles are materially past due and are not considered to be an available resource to finance the operations of the current year. Also, as of September 1, 2013, state law altered the procedures for the assessment and collection of property taxes on registered motor vehicles in North Carolina. Effective with this change in the law, the State of North Carolina is responsible for billing and collecting the property taxes on registered motor vehicles on behalf of all municipalities and special tax districts. Property taxes are due when vehicles are registered. The billed taxes are applicable to the fiscal year in which they are received. Uncollected taxes that were billed in periods prior to September 1, 2013 and for limited registration plates are shown as a receivable in these financial statements and are offset by deferred inflows of resources.

Sales taxes and certain intergovernmental revenues, such as the utilities franchise tax, collected and held by the state at year-end on behalf of the Town are recognized as revenue. Sales taxes are considered a shares revenue for the Town because the tax is levied by Surry County and then remitted to and distributed by the state. Intergovernmental revenues and sales and services are not susceptible to accrual because, generally, they are not measurable until received in cash. Expenditure driven grants are recognized when the qualifying expenditures have been incurred and all other grant requirements have been satisfied. Under the terms of grant agreements, the Town funds certain programs by a combination of specific cost-reimbursement grants, categorical block grants, and general revenues. Thus, when program expenses are incurred, there are both restricted and unrestricted net position available to finance the program. It is the Town's policy to first apply cost-reimbursement grant resources to such programs, followed by categorical block grants, and then by general revenues.

NOTES TO THE FINANCIAL STATEMENTS FOR THE YEAR ENDED JUNE 30, 2021

Use of Estimates

The preparation of financial statements in conformity with generally accepted accounting principles requires management to make estimates and assumptions that affect certain reported amounts and disclosures. Accordingly, actual results could differ from those estimates. Significant areas where estimates are made are allowance for doubtful accounts and depreciation lives.

D. Budgetary Data

The Town's budgets are adopted as required by the North Carolina General Statutes. An annual budget is adopted for the General Fund, the Enterprise Fund, and the Municipal Service District Fund. All annual appropriations lapse at the fiscal year-end. Project ordinances are adopted for governmental and enterprise capital project funds. All budgets are prepared using the modified accrual basis of accounting. Expenditures may not legally exceed appropriations at the departmental level for all annually budgeted funds and at the object level for the multi-year funds. All amendments must be approved by the governing body. During the year, several amendments to the original budget were necessary, the effect of which were not material. The budget ordinance must be adopted by July 1 of the fiscal year or the governing board must adopt an interim budget that covers that time until the annual ordinance can be adopted.

E. Assets, Liabilities, Deferred Outflows/Inflows of Resources, and Fund Equity

Deposits and Investments

All deposits of the Town, TDA, and the ABC Board are made in Board-designated official depositories and are secured as required by state law [G.S. 159-31]. The Town, TDA, and the ABC Board may designate, as an official depository, any bank or savings association whose principal office is located in North Carolina. Also, the Town, TDA, and the ABC Board may establish time deposit accounts such as NOW and SuperNOW accounts, money market accounts, and certificates of deposit.

State law [G.S. 159-30(c)] authorizes the Town, TDA, and the ABC Board to invest in obligations of the United States or obligations fully guaranteed both as to principal and interest by the United States; obligations of the State of North Carolina; bonds and notes of any North Carolina local government or public authority; obligations of certain non-guaranteed federal agencies; certain high quality issues of commercial paper and bankers' acceptances and the North Carolina Capital Management Trust (NCCMT).

The Town, TDA, and the ABC Board's investments are generally reported at fair value. The NCCMT Government Portfolio, an SEC-registered (2a-7) government money market mutual fund, is measured at fair value. Because the NCCMT Government has a weighted average maturity of less than 90 days, is presented as an investment with a maturity of less than 6 months.

NOTES TO THE FINANCIAL STATEMENTS FOR THE YEAR ENDED JUNE 30, 2021

Cash and Cash Equivalents

The Town pools money from several funds to facilitate disbursement and investment and to maximize investment income. Therefore, all cash and investments are essentially demand deposits and are considered cash and cash equivalents.

Restricted Assets

Powell Bill funds are classified as restricted because they can be expended only for the purposes outlined in G.S. 136-41.1 through 136-41.4. Advance from grantors is classified as restricted cash because it can only be expended for specific expenditures as defined by the grantor. The federal asset forfeiture, state-controlled substance, and Dare scholarship funds are classified as restricted cash because their use is restricted for future law enforcement expenditures. Donated funds are restricted for the purpose of various cultural and recreational purposes. Customer deposits held by the Town before any services are supplied are restricted to the service for which the deposit was collected.

Governmental Activities:

General Fund:	
Powell Bill	\$ 90,998
Advance from grantors	460
Federal asset forfeitures, state-controlled substance funds, and Dare scholarships	14,913
Donated funds	 63,752
Total governmental activities	 170,123
Business-Type Activities:	
Water Fund:	
Customer deposits	 48,463
Total restricted cash	\$ 218,586

Ad Valorem Taxes Receivable

In accordance with state law [G.S. 105-347 and G.S. 159-13(a)], the Town levies ad valorem taxes on property other than motor vehicles on July 1st, the beginning of the fiscal year. The taxes are due on September 1st (lien date); however, penalties and interest do not accrue until the following January 6th. These taxes are based on the assessed values as of January 1, 2020. As allowed by state law, the Town has established a schedule of discounts that apply to taxes that are paid prior to the due date. In the Town's General Fund and Municipal Service District Fund, ad valorem tax revenues are reported net of such discounts.

NOTES TO THE FINANCIAL STATEMENTS FOR THE YEAR ENDED JUNE 30, 2021

Allowances for Doubtful Accounts

All receivables that historically experience uncollectible accounts are shown net of an allowance for doubtful accounts. This amount is estimated by analyzing the percentage of receivables that were written off in prior years.

Inventory and Prepaid Items

The inventories of the Town are valued at cost (first-in, first-out), which approximates market. The Town's Enterprise Fund inventory consists of materials and supplies held for subsequent use. The cost of these inventories is expensed when consumed rather than when purchased. Certain payments to vendors reflect costs applicable to future accounting periods and are recorded as prepaid items in both government-wide and fund financial statements and expensed as the items are used.

Capital Assets

Capital assets are defined by the government as assets with an initial, individual cost of more than a certain cost and an estimated useful life in excess of two years. Minimum capitalization costs are as follows:

	(Cost
Land and land improvements	\$	100
Buildings and improvements		5,000
Vehicles, furniture, and equipment		5,000
Infrastructure		75,000

Such assets are recorded at historical cost or estimated historical cost if purchased or constructed. Donated capital assets received prior to June 30, 2015 are recorded at their estimated fair value at the date of donation. Donated capital assets received after June 30, 2015 are recorded at acquisition value. All other purchased or constructed capital assets are reported at cost or estimated historical cost. The cost of normal maintenance and repairs that do not add to the value of the asset or materially extend assets lives are not capitalized.

Capital assets are depreciated using the straight-line method over the following estimated useful lives:

	Estimated			
Asset Class	Useful Lives			
Land improvements, buildings, and infrastructure	20 to 50 years			
Furniture, fixtures, equipment, heavy equipment, and vehicles	5 to 10 years			
Computer equipment and software	3 years			

NOTES TO THE FINANCIAL STATEMENTS FOR THE YEAR ENDED JUNE 30, 2021

Deferred Outflows/Inflows of Resources

In addition to assets, the Statement of Net Position will sometimes report a separate section for deferred outflow of resources. This separate financial statement element, *Deferred Outflows of Resources*, represents a consumption of net position that applies to a future period and so will not be recognized as an expense or expenditure until then. The Town has two items that meet this criteria – pension and OPEB related deferrals. In addition to liabilities, the Statement of Net Position can also report a separate section for deferred inflows of resources. This separate financial statement element, *Deferred Inflows of Resources*, represents an acquisition of net position that applies to a future period and so will not be recognized as revenue until then. The Town has several items that meet the criteria for this category – prepaid taxes, property taxes receivable, grant receivables, pension and OPEB deferrals.

Long-Term Obligations

In the government-wide financial statements and proprietary fund types in the fund financial statements, long-term debt and other long-term obligations are reported as liabilities in the applicable governmental activities, business-type activities, or proprietary fund type fund Statement of Net Position. Bond premiums and discounts are deferred and amortized over the life of the bonds using the straight-line method that approximates the effective interest method. Bonds payable are reported net of the applicable bond premiums or discount. Bond issuance costs, except for prepaid insurance costs, are expensed in the reporting period in which they are incurred. Prepaid insurance costs are expensed over the life of the debt.

In the fund financial statements, governmental fund types recognize bond premiums and discounts as well as debt issuance costs during the current period. The face amount of the debt is reported as other financing sources. Premiums received on debt issuances are reported as other financing sources, while discounts on debt issuances are reported as other financing uses. Issuance costs, whether or not withheld from the actual debt proceeds received, are reported as debt service expenditures.

Compensated Absences

The vacation policy of the Town provides for the accumulation of up to two hundred forty (240) hours for 80-hour pay period employees, two hundred fifty-two (252) hours for 84-hour pay period employees, and three hundred thirty-six (336) hours for 112.32-hour pay period employees earned vacation leave, with such leave being fully vested when earned. For the Town's government-wide and proprietary funds, an expense and a liability for compensated absences and the salary-related payments are recorded as the leave is earned. The Town has assumed a first-in, first-out method of using accumulated compensated time. The portion of that time that is estimated to be used in the next fiscal year has been designated as a current liability in the government-wide financial statements.

The Town's sick leave policy provides for an unlimited accumulation of earned sick leave. Sick leave does not vest, but any unused sick leave accumulated at the time of retirement may be used in the determination of length of service for retirement benefit purposes.

NOTES TO THE FINANCIAL STATEMENTS FOR THE YEAR ENDED JUNE 30, 2021

In accordance with the Fair Labor Standards Act, the Town allows all non-exempt employees to accrue compensatory time up to the specified limits of forty (40) hours. The Town uses a first-in, first-out method for the use of this compensatory time.

Net Position/Fund Balances

Net position in government-wide and proprietary fund financial statements are classified as net investment in capital assets; restricted; and unrestricted. Restricted net position represents constraints on resources that are either externally imposed by creditors, grantors, contributors, laws, or regulations of other governments, or imposed by law through state statute.

Fund balances in the governmental fund financial statements, fund balance is composed of five classifications designed to disclose the hierarchy of constraints placed on how fund balance can be spent.

The governmental fund types classify fund balances as follows:

Non-Spendable Fund Balance

This classification includes amounts that cannot be spent, because they are either (a) not in spendable form, or (b) legally or contractually required to be maintained intact.

Prepaid Items – portion of fund balance that is not an available resource because it represents the year-end balance of prepaid items, which are not spendable resources.

Long-Term Note Receivable – portion of fund balance that is not an available resource because it represents amount not expected to be converted to cash during the subsequent fiscal year.

Restricted Fund Balance

This classification includes amounts that are restricted to specific purposes externally imposed by creditors or imposed by law.

Stabilization by State Statute – North Carolina G.S. 159-8 prohibits units of government from budgeting or spending a portion of their fund balance. This is one of several statutes enacted by the North Carolina State Legislature in the 1930's that were designed to improve and maintain the fiscal health of local government units. Restricted by State Statute (RSS) is calculated at the end of each fiscal year for all annually budgeted funds. The calculation in G.S. 159-8(a) provides a formula for determining what portion of fund balance is available for appropriation. The amount of fund balance not available for appropriation is what is known as "restricted by state statute". Appropriated fund balance in any fund shall not exceed the sum of cash and investments minus the sum of liabilities, encumbrances, and deferred revenues arising from cash receipts, as those figures stand at the close of the fiscal year next preceding the budget. Per GASB guidance, RSS is considered a resource upon which a restriction is "imposed by law through constitutional provisions or enabling legislation". RSS is reduced by inventories and prepaids as they are classified as non-spendable. Outstanding encumbrances are included within RSS. RSS is included as a component of restricted net position and restricted fund balance on the face of the balance sheet.

NOTES TO THE FINANCIAL STATEMENTS FOR THE YEAR ENDED JUNE 30, 2021

Restricted for Transportation – Powell Bill – portion of fund balance that is restricted by revenue source for street construction and maintenance expenditures. This amount represents the balance of total unexpended Powell Bill funds.

Restricted for Cultural and Recreational – portion of fund balance restricted by revenue source for use for parks, libraries, arts, and other related activities.

Restricted for Public Safety – portion of fund balance restricted by revenue source for public safety related activities, such as fire protection, drug awareness, and DARE scholarships.

Committed Fund Balance

This classification represents the portion of fund balance that can only be used for specific purposes imposed by majority vote by quorum of the Town's governing body (highest level of decision-making authority, the Board of Commissioners) by adoption of an ordinance. The governing body can, by adoption of an ordinance prior to the end of the fiscal year, commit fund balance. Once adopted, the limitation imposed by the ordinance remains in place until a similar action is taken (the adoption of another ordinance) to remove or revise the limitation.

Committed for Economic and Physical Development – portion of fund balance in the amount of \$14,531 committed by the town for use of economic and physical development activities for municipal service districts.

Committed for General Government – portion of fund balance in the amount of \$301,136 committed by the town for use of general government activities related to cemetery, airport projects, and public facilities.

Assigned Fund Balance

Assigned fund balance is the portion of fund balance that the Town intends to use for specific purposes. The Town's governing body has the authority to assign fund balance. The Manager and Finance Officer, as granted in the officially adopted budget ordinance, have been granted limited authority to assign fund balance.

Unassigned Fund Balance

Unassigned fund balance represents the portion of fund balance that has not been assigned to another fund or is not restricted, committed, or assigned to specific purposes within the General Fund. The General Fund is the only fund that reports a positive unassigned fund balance.

The Town has a revenue spending policy that provides guidance for programs with multiple revenue sources. The Finance Officer will use resources in the following order: bond/debt proceeds, federal funds, state funds, local non-Town funds, and Town funds. For purposes of fund balance classification, expenditures are to be spent from restricted fund balance first, followed in order by committed fund balance, assigned fund balance and, lastly, unassigned fund balance. The Finance Officer has the authority to deviate from this policy if it is in the best interest of the Town or when required by grant or other contractual agreements.

NOTES TO THE FINANCIAL STATEMENTS FOR THE YEAR ENDED JUNE 30, 2021

The Town has not officially adopted a fund balance policy.

The following schedule provides management and citizens with information on the portion of General Fund balance that is available for appropriation.

Total fund balance - General Fund	\$ 4,759,181
Less:	
Prepaids	7,256
Long-term note receivable	234,375
Stabilization by state statute	 696,968
Total available fund balance	\$ 3,820,582

Outstanding encumbrances represent amounts needed to pay commitments related to purchase orders and contracts that remain unperformed at year-end. Encumbrances at June 30, 2021 are detailed as follows:

		Gen	eral Fund
Encumbrances \$ 208,79	Encumbrances	\$	208,799

Defined Benefit Cost - Sharing Plan

For purposes of measuring the net pension asset or liability, deferred outflows of resources and deferred inflows of resources related to pensions, and pension expense, information about the fiduciary net position of the Local Governmental Employees' Retirement System (LGERS) and additions to/deductions from LGERS' fiduciary net position have been determined on the same basis as they are reported by LGERS. For this purpose, plan member contributions are recognized in the period in which the contributions are due. The Town of Elkin's employer contributions are recognized when due and the Town of Elkin has a legal requirement to provide the contributions. Benefits and refunds are recognized when due and payable in accordance with the terms of LGERS. Investments are reported at fair value.

2. Detail Notes On All Funds

A. Assets

Deposits

All the deposits of the Town, the ABC Board, and the TDA are either insured or collateralized by using one of two methods. Under the Dedicated Method, all deposits that exceed the federal depository insurance coverage level are collateralized with securities held by the Town's, the ABC Board's, or the TDA's agents in these units' names. Under the Pooling Method, which is a collateral pool, all uninsured deposits are collateralized with securities held by the State Treasurer's agent in the name of the State Treasurer. Since the State Treasurer is acting in a fiduciary capacity for the Town, the ABC Board, and the TDA, these deposits are considered to be held by the Town's, the ABC Board's, and the TDA's agents in these units' name. The

NOTES TO THE FINANCIAL STATEMENTS FOR THE YEAR ENDED JUNE 30, 2021

amount of the pledged collateral is based on an approved averaging method for non-interest-bearing deposits and the actual current balance for interest-bearing deposits. Depositories using the Pooling Method report to the State Treasurer the adequacy of their pooled collateral covering uninsured deposits. The State Treasurer does not confirm this information with the Town, the ABC Board, the TDA, or the escrow agent. Because of the inability to measure the exact amounts of collateral pledged for the Town, the ABC Board, or the TDA under the Pooling Method, the potential exists for undercollateralization, and this risk may increase in periods of high cash flows. However, the State Treasurer of North Carolina enforces strict standards of financial stability for each depository that collateralizes public deposits under the Pooling Method.

The Town, the ABC Board, and the TDA have no policy regarding custodial risk for deposits but rely on the State Treasurer to enforce standards of minimum capitalization for all pooling method financial institutions and to monitor them for compliance.

The Town complies with the provisions of G.S. 159-31 when designating official depositories and verifying that deposits are properly secured. The ABC Board has no formal policy regarding custodial credit risks for deposits.

At June 30, 2021, the Town's deposits had a carrying amount of \$3,226,268 and a bank balance of \$3,428,960. Of the bank balance, \$250,000 was covered by federal depository insurance, and the remainder was covered by collateral held under the Pooling Method. At June 30, 2021, the Town's petty cash fund totaled \$4,401.

At June 30, 2021, the Yadkin Valley ABC Board's deposits had a carrying amount of \$669,733 and a bank balance of \$656,882. Of the bank balance, \$250,000 was covered by federal depository insurance, and the remainder was covered by collateral held under the Pooling Method.

At June 30, 2021, the Town of Elkin Tourism Development Authority's deposits had a carrying amount of \$76,838 and a bank balance of \$76,838. All of the bank balance was covered by federal depository insurance.

Investments

At June 30, 2021, the Town's investment balances were as follows:

	Valuation	
	Measurement	Book Value
Investment Type	Method	at 6/30/2021
NC Capital Management		
Trust Government Portfolio	Fair Value - Level 1	\$ 3,113,392

NOTES TO THE FINANCIAL STATEMENTS FOR THE YEAR ENDED JUNE 30, 2021

All investments are measured using the market approach: using prices and other relevant information generated by market transactions involving identical or comparable assets or a group of assets.

Level of Fair Value Hierarchy: Level 1 Debt securities valued using directly observable, quoted prices (unadjusted) in active markets for identical assets.

Interest Rate Risk. The Town has no formal investment policy that limits investment maturities as a means of managing its exposure to fair value losses arising from increasing interest rates.

Credit Risk. The Town has no policy regarding credit risk. The Town's investment in the NC Capital Management Trust Government Portfolio carried a rating of AAAm by Standard and Poor's and AAA-mf Moody's Investors Service as of June 30, 2021.

Receivables

The receivables shown in Exhibit A at June 30, 2021 were as follows:

				I	Oue from Other	Due from omponent	
	A	Accounts	 Taxes	Go	vernments	 <u> Ûnit</u>	 Total
Governmental Activities:							
General	\$	35,188	\$ 231,436	\$	442,358	\$ 10,623	\$ 719,605
Airport Capital Projects Fund		-	-		488,097	-	488,097
Other governmental funds		-	1,218		1,183	-	2,401
Allowance for doubtful accounts			 (106,165)		_	 	 (106,165)
Total governmental activities	\$	35,188	\$ 126,489	\$	931,638	\$ 10,623	\$ 1,103,938
Business-Type Activities:							
Water Fund	\$	337,631	\$ -	\$	15,584	\$ -	\$ 353,215
Allowance for doubtful accounts		(104,000)	<u>-</u>		_	_	 (104,000)
Total business-type activities	\$	233,631	\$ _	\$	15,584	\$ -	\$ 249,215

NOTES TO THE FINANCIAL STATEMENTS FOR THE YEAR ENDED JUNE 30, 2021

Due from Other Governments

 County			Total		
\$ 37,621	\$	269,269	\$	306,890	
-		488,097		488,097	
-		1,183		1,183	
-		90,801		90,801	
 		44,667		44,667	
\$ 37,621	\$	894,017	\$	931,638	
\$ 	\$	15,584	\$	15,584	
\$ _	\$	15,584	\$	15,584	
\$ \$ \$	\$ 37,621 - \$ 37,621	\$ 37,621 \$ \$ 37,621 \$ \$ 37,621 \$	\$ 37,621 \$ 269,269 - 488,097 - 1,183 - 90,801 - 44,667 \$ 37,621 \$ 894,017 \$ - \$ 15,584	\$ 37,621 \$ 269,269 \$ 488,097	

Notes Receivable

The Town has the following long-term note receivables as of June 30, 2021:

Governmental Activities:

\$250,000 for additional cash contributions made by the Town to the Yadkin Valley Sewer Authority for the purpose of helping facilitate the augmentation of the Authority's fund balance, collectively, the "Town Post-Startup Contributions". The contributions will be repaid once YVSA reaches a minimum fund balance of 50%, per interlocal agreement. If the YVSA has an unpaid balance remaining from its reimbursement to the Town at fiscal year 2025-2026 the YVSA and the Town will negotiate a schedule for the payback of the outstanding balance to the Town at that time. The amount outstanding at June 30, 2021 is \$234,375.

Business-Type Activities:

\$1,275,000 (interest rate 4.07%; last payment 8/7/2029, payable to Yadkin Valley Bank) for prior sewer related debt incurred by the Town that was transferred to the Yadkin Valley Sewer Authority along with the associated assets. The notes payable is the responsibility of the Authority by interlocal agreement. The Authority will service the debt as it comes due by paying the Town the appropriate principal and interest payments. The amount outstanding at June 30, 2021 is \$675,101.

NOTES TO THE FINANCIAL STATEMENTS FOR THE YEAR ENDED JUNE 30, 2021

Capital Assets

Capital asset activity for the primary government for the year ended June 30, 2021 was as follows:

	July 1, 2020	Restatement	July 1, 2020 as restated	Additions	Retirements	Transfers	June 30, 2021
Governmental Activities:	<u> </u>	110000000000000000000000000000000000000		1144111111	11001101101101	1141151015	0 4110 0 0, 2021
Non-Depreciable Assets:							
Land	\$ 1,466,492	\$ 370,012	\$ 1,836,504	\$ 203,000	\$ -	\$ -	\$ 2,039,504
Construction in progress	1,573,299		1,573,299	558,030		(1,788,506)	342,823
Total non-depreciable assets	3,039,791	370,012	3,409,803	761,030		(1,788,506)	2,382,327
Depreciable Assets:							
Buildings and improvements	6,061,175	-	6,061,175	11,574	-	-	6,072,749
Land improvements	2,919,838	(370,012)	2,549,826	-	-	1,788,506	4,338,332
Equipment and heavy equipment	3,009,764	-	3,009,764	91,384	(40,388)	-	3,060,760
Vehicles and motorized equipment	2,263,727		2,263,727	105,725	(90,514)		2,278,938
Total depreciable assets	14,254,504	(370,012)	13,884,492	208,683	(130,902)	1,788,506	15,750,779
Less Accumulated Depreciation:							
Buildings and improvements	4,248,791	-	4,248,791	175,144	-	-	4,423,935
Land improvements	1,726,139	(337,379)	1,388,760	222,070	-	-	1,610,830
Equipment and heavy equipment	2,329,802	-	2,329,802	190,494	(40,388)	-	2,479,908
Vehicles and motorized equipment	1,854,694		1,854,694	136,898	(90,514)		1,901,078
Total accumulated depreciation	10,159,426	\$ (337,379)	9,822,047	\$ 724,606	\$ (130,902)	\$ -	10,415,751
Capital assets, net	4,095,078		4,062,445				5,335,028
Governmental activities							
capital assets, net	\$ 7,134,869		\$ 7,472,248				\$ 7,717,355

Depreciation expense was charged to functions/programs of the primary government as follows:

General government	\$ 57,831
Public safety	188,078
Public works/transportation	344,061
Environmental protection	4,824
Cultural and recreational	 129,812
Total depreciation expense	\$ 724,606

NOTES TO THE FINANCIAL STATEMENTS FOR THE YEAR ENDED JUNE 30, 2021

Capital asset activity for the business-type activities for the year ended June 30, 2021 was as follows:

	Ju	ıly 1, 2020	A	dditions	Retirements	Jui	ne 30, 2021
Business-Type Activities:							
Water Fund:							
Non-Depreciable Assets:							
Land	\$	128,359	\$		\$ -	\$	128,359
Depreciable Assets:							
Buildings and improvements		9,434,330		59,286			9,493,616
Less Accumulated Depreciation:							
Buildings and improvements		4,001,491		255,033			4,256,524
Total accumulated depreciation		4,001,491	\$	255,033	\$ -		4,256,524
Capital assets, net		5,432,839					5,237,092
Business-type activities							
capital assets, net	\$	5,561,198				\$	5,365,451

Net Investment in Capital Assets

The total net investment in capital assets at June 30, 2021 is composed of the following elements:

	vernmental Activities	Activities
Capital assets, net of depreciation	\$ 7,717,355	\$ 5,365,451
Long-term debt, total	(69,068)	(2,166,831)
Debt for assets no longer owned by the Town	 _	 675,101
Net investment in capital assets	\$ 7,648,287	\$ 3,873,721

Construction Commitments

The Town had outstanding commitments at June 30, 2021 of \$234,113 for various projects within the Airport Capital Projects Ordinance Fund.

NOTES TO THE FINANCIAL STATEMENTS FOR THE YEAR ENDED JUNE 30, 2021

B. Liabilities

Pension Plan Obligations

Local Governmental Employees' Retirement System

Plan Description. The Town is participating in the state-wide Local Governmental Employees' Retirement System (LGERS), a cost-sharing, multiple-employer defined benefit pension plan administered by the State of North Carolina. LGERS membership is comprised of general employees and local law enforcement officers (LEOs) of participating local governmental entities. Article 3 of G.S. Chapter 128 assigns the authority to establish and amend benefit provisions to the North Carolina General Assembly. Management of the plan is vested in the LGERS Board of Trustees, which consists of 13 members – nine appointed by the Governor, one appointed by the State Senate, one appointed by the State House of Representatives, and the State Treasurer and State Superintendent, who serve as ex-officio members. The LGERS is included in the Annual Comprehensive Financial Report for the State of North Carolina. The state's Annual Comprehensive Financial Report includes financial statements and required supplementary information for LGERS. That report may be obtained by writing to the Office of the State Controller, 1410 Mail Service Center, Raleigh, North Carolina 27699-1410, by calling (919) 981-5454, or at www.osc.nc.gov.

Benefits Provided. LGERS provides retirement and survivor benefits. Retirement benefits are determined as 1.85% of the member's average final compensation times the member's years of creditable service. A member's average final compensation is calculated as the average of a member's four highest consecutive years of compensation. Plan members are eligible to retire with full retirement benefits at age 65 with five years of creditable service, at age 60 with 25 years of creditable service, or at any age with 30 years of creditable service. Plan members are eligible to retire with partial retirement benefits at age 50 with 20 years of creditable service or at age 60 with five years of creditable service (age 55 for firefighters). Survivor benefits are available to eligible beneficiaries of members who die while in active service or within 180 days of their last day of service and who have either completed 20 years of creditable service regardless of age (15 years of creditable service for firefighters and rescue squad members who are killed in the line of duty) or have completed five years of service and have reached age 60. Eligible beneficiaries may elect to receive a monthly Survivor's Alternate Benefit for life or a return of the member's contributions. The plan does not provide for automatic post-retirement benefit increases. Increases are contingent upon actuarial gains of the plan.

NOTES TO THE FINANCIAL STATEMENTS FOR THE YEAR ENDED JUNE 30, 2021

LGERS plan members who are LEOs are eligible to retire with full retirement benefits at age 55 with five years of creditable service as an officer, or at any age with 30 years of creditable service. LEO plan members are eligible to retire with partial retirement benefits at age 50 with 15 years of creditable service as an officer. Survivor benefits are available to eligible beneficiaries of LEO members who die while in active service or within 180 days of their last day of service and who also have either completed 20 years of creditable service regardless of age, or have completed 15 years of service as a LEO and have reached age 50, or have completed five years of creditable service as a LEO and have reached age 55, or have completed 15 years of creditable service as a LEO if killed in the line of duty. Eligible beneficiaries may elect to receive a monthly Survivor's Alternate Benefit for life or a return of the member's contributions.

Contributions. Contribution provisions are established by General Statute 128-30 and may be amended only by the North Carolina General Assembly. Town of Elkin employees are required to contribute 6% of their compensation. Employer contributions are actuarially determined and set annually by the LGERS Board of Trustees. The Town of Elkin's contractually required contribution rate for the year ended June 30, 2021, was 10.90% of compensation for law enforcement officers and 10.15% for general employees and firefighters, actuarially determined as an amount that, when combined with employee contributions, is expected to finance the costs of benefits earned by employees during the year. Contributions to the pension plan from the Town of Elkin were \$225,204 for the year ended June 30, 2021.

Refunds of Contributions – Town employees who have terminated service as a contributing member of LGERS, may file an application for a refund of their contributions. By state law, refunds to members with at least five years of service include 4% interest. State law requires a 60-day waiting period after service termination before the refund may be paid. The acceptance of a refund payment cancels the individual's right to employer contributions, or any other benefit provided by LGERS.

Pension Liabilities, Pension Expense, and Deferred Outflows of Resources and Deferred Inflows of Resources Related to Pensions

At June 30, 2021, the Town reported a liability of \$1,027,003 for its proportionate share of the net pension liability. The net pension liability was measured as of June 30, 2020. The total pension liability used to calculate the net pension liability was determined by an actuarial valuation as of December 31, 2019. The total pension liability was then rolled forward to the measurement date of June 30, 2020 utilizing update procedures incorporating the actuarial assumptions. The Town's proportion of the net pension liability was based on a projection of the Town's long-term share of future payroll covered by the pension plan, relative to the projected future payroll covered by the pension plan of all participating LGERS employers, actuarially determined. At June 30, 2020 (measurement date), the Town's proportion was 0.02874%, which was an increase of 0.00165% from its proportion measured as of June 30, 2019.

NOTES TO THE FINANCIAL STATEMENTS FOR THE YEAR ENDED JUNE 30, 2021

For the year ended June 30, 2021, the Town recognized pension expense of \$360,807. At June 30, 2021, the Town reported deferred outflows of resources and deferred inflows of resources related to pensions from the following sources:

Οι	itflows of	Deferred Inflows of Resources	
\$	129,692	\$	-
	76,429		-
	144,523		-
	29,124		4,978
	225,204		_
\$	604,972	\$	4,978
	Ou R	76,429 144,523 29,124 225,204	Outflows of Resources Infl. Res \$ 129,692 \$ 76,429 144,523 \$ 29,124 225,204 \$ 225,204

\$225,204 reported as deferred outflows of resources related to pensions resulting from Town contributions subsequent to the measurement date will be recognized as a decrease of the net pension liability in the year ending June 30, 2022. Other amounts reported as deferred outflows and inflows of resources related to pensions will be recognized in pension expense as follows:

Year Ending	
June 30	 Amount
2022	\$ 107,258
2023	139,687
2024	85,074
2025	 42,771
Total	\$ 374,790

Actuarial Assumptions. The total pension liability in the December 31, 2019 actuarial valuation was determined using the following actuarial assumptions, applied to all periods included in the measurement:

Inflation	3.0 percent
Salary increases	3.50 to 8.10 percent, including inflation and
	productivity factor
Investment rate of return	7.00 percent, net of pension plan investment
	expense, including inflation

NOTES TO THE FINANCIAL STATEMENTS FOR THE YEAR ENDED JUNE 30, 2021

The plan currently uses mortality tables that vary by age, gender, employee group (i.e. general, law enforcement officer) and health status (i.e. disabled and healthy). The current mortality rates are based on published tables and based on studies that cover significant portions of the U.S. population. The healthy mortality rates also contain a provision to reflect future mortality improvements.

The actuarial assumptions used in the December 31, 2019 valuation, with the exception of the discount rate were based on the results of an actuarial experience study as of December 31, 2014.

Future ad hoc COLA amounts are not considered to be substantively automatic and are, therefore, not included in the measurement.

The projected long-term investment returns and inflation assumptions are developed through review of current and historical capital markets data, sell-side investment research, consultant whitepapers, and historical performance of investment strategies. Fixed income return projections reflect current yields across the U.S. Treasury yield curve and market expectations of forward yields projected and interpolated for multiple tenors and over multiple year horizons. Global public equity return projections are established through analysis of the equity risk premium and the fixed income return projections. Other asset categories and strategies' return projections reflect the foregoing and historical data analysis. These projections are combined to produce the long-term expected rate of return by weighting the expected future real rates of return by the target asset allocation percentage and by adding expected inflation. The target allocation and best estimates of arithmetic real rates of return for each major asset class as of June 30, 2020 are summarized in the following table:

Asset Class	Target Allocation	Long-Term Expected Real Rate of Return
Fixed income	29.0%	1.4%
Global equity	42.0%	5.3%
Real estate	8.0%	4.3%
Alternatives	8.0%	8.9%
Credit	7.0%	6.0%
Inflation protection	6.0%	4.0%
Total	<u>100.0%</u>	

The information above is based on 30-year expectations developed with the consulting actuary for the 2020 asset, liability, and investment policy study for the North Carolina Retirement Systems, including LGERS. The long-term nominal rates of return underlying the real rates of return are arithmetic annualized figures. The real rates of return are calculated from nominal rates by multiplicatively subtracting a long-term inflation assumption of 3.00%. All rates of return and inflation are annualized.

NOTES TO THE FINANCIAL STATEMENTS FOR THE YEAR ENDED JUNE 30, 2021

Discount Rate. The discount rate used to measure the total pension liability was 7.00%. The projection of cash flows used to determine the discount rate assumed that contributions from plan members will be made at the current contribution rate and that contributions from employers will be made at statutorily required rates, actuarially determined. Based on these assumptions, the pension plan's fiduciary net position was projected to be available to make all projected future benefit payments of the current plan members. Therefore, the long-term expected rate of return on pension plan investments was applied to all periods of projected benefit payments to determine the total pension liability.

Sensitivity of the Town's Proportionate Share of the Net Pension Liability to Changes in the Discount Rate. The following presents the Town's proportionate share of the net pension liability calculated using the discount rate of 7.00%, as well as what the Town's proportionate share of the net pension asset or net pension liability would be if it were calculated using a discount rate that is one percentage point lower (6.00%) or one percentage point higher (8.00%) than the current rate:

	1% Decrease (6.00%)		Rate 19 (7.00)%		% Increase (8.00%)
Town's proportionate share of					
the net pension liability (asset)	\$	2,083,676	\$ 1,027,003	\$	148,832

Pension Plan Fiduciary Net Position. Detailed information about the pension plan's fiduciary net position is available in the separately issued Annual Comprehensive Financial Report for the State of North Carolina.

Law Enforcement Officers' Special Separation Allowance

Plan Description

The Town administers a public employee retirement system (the "Separation Allowance"), a single-employer defined benefit pension plan that provides retirement benefits to the Town's qualified sworn law enforcement officers. The Separation Allowance is equal to .85% of the annual equivalent of the base rate of compensation most recently applicable to the officer for each year of creditable service. The retirement benefits are not subject to any increases in salary or retirement allowances that may be authorized by the General Assembly. Article 12D of G.S. Chapter 143 assigns the authority to establish and amend benefit provisions to the North Carolina General Assembly. A separate report was not issued for the plan.

NOTES TO THE FINANCIAL STATEMENTS FOR THE YEAR ENDED JUNE 30, 2021

All full-time law enforcement officers of the Town are covered by the Separation Allowance. At December 31, 2019, the Separation Allowance's membership consisted of:

Retirees receiving benefits	1
Terminated plan members entitled to,	
but not yet receiving, benefits	-
Active plan members	17
Total	18

Summary of Significant Accounting Policies

Basis of Accounting. The Town has chosen to fund the Separation Allowance on a pay-as-you-go basis. Pension expenditures are made from the General Fund, which is maintained on the modified accrual basis of accounting. Benefits and refunds are recognized when due and payable in accordance with the terms of the plan.

The Separation Allowance has no assets accumulated in a trust that meets the criteria, which are outlined in GASB Statements 73.

Actuarial Assumptions

The entry age normal actuarial cost method was used in the December 31, 2019 valuation. The total pension liability was determined using the following actuarial assumptions, applied to all periods included in the measurement:

Inflation 2.50 percent

Salary increase 3.25 to 7.75 percent, including

inflation and productivity factor

Discount rate 1.93 percent

The discount rate used to measure the TPL is the S&P Municipal Bond 20-Year High Grade Rate Index.

The actuarial assumption used in the December 31, 2019 valuation were based on the results of an experience study completed by the Actuary for the Local Government Employees' Retirement System for the five-year period ending December 31, 2019.

Mortality Assumption: All mortality rates use Pub-2010 amount-weighted tables.

Mortality Projection: All mortality rates are projected from 2010 using generational improvement with Scale MP-2019.

Deaths After Retirement (Healthy): Mortality rates are based on the Safety Mortality Table for Retirees. Rates for all members are multiplied by 97% and set forward by one year.

NOTES TO THE FINANCIAL STATEMENTS FOR THE YEAR ENDED JUNE 30, 2021

Deaths After Retirement (Disabled Members at Retirement): Mortality rates are based on the Non-Safety Mortality Table for Disabled Retirees. Rates are back three years for all ages.

Deaths After Retirement (Survivors of Deceased Members): Mortality rates are based on the Below-median Teachers Mortality Table for Contingent Survivors. Rates for male members are set forward three years. Rates for female members are set forward one year. Because the contingent survivor tables have no rates prior to 45, the Below-median Mortality Table for Employees is used for ages less than 45.

Deaths Prior to Retirement: Mortality rates are based on the Safety Mortality Table for Employees.

Contributions

The Town is required by Article 12D of G.S. Chapter 143 to provide these retirement benefits and has chosen to fund the amounts necessary to cover the benefits earned on a pay-as-you-go basis through appropriations made in the General Fund operation budget. There were no contributions made by the employees. The Town's obligation to contribute to this Plan is established and may be amended by the North Carolina General Assembly. Administration costs of the Separation Allowance are financed through investment earnings. The Town paid \$10,307 as benefits came due.

Pension Liabilities, Pension Expense, and Deferred Outflows of Resources and Deferred Inflows of Resources Related to Pensions

At June 30, 2021, the Town reported a total pension liability of \$401,279. The total pension liability was measured as of December 31, 2020 based on a December 31, 2019 actuarial valuation. The total pension liability was rolled forward December 31, 2020 utilizing update procedures incorporating the actuarial assumptions. For the year ended June 30, 2021, the Town recognized pension expense of \$46,427.

	Oı	eferred of esources	Inflow of Resources		
Differences between expected and actual experience	\$	20,848	\$	30,742	
Changes of assumptions and other inputs Benefit payments and administrative expenses		118,904		7,464	
subsequent to the measurement date		5,154			
Total	\$	144,906	\$	38,206	

NOTES TO THE FINANCIAL STATEMENTS FOR THE YEAR ENDED JUNE 30, 2021

\$5,154 paid as benefits, have been reported as deferred outflows of resources and will be recognized as a decrease of the total pension liability in the year ending June 30, 2022. Other amounts reported as deferred outflows and inflows of resources related to pensions will be recognized in pension expense as follows:

Year Ending	
June 30	 Amount
2022	\$ 19,468
2023	19,609
2024	17,936
2025	19,134
2026	14,856
Thereafter	 10,543
Total	\$ 101,546

Sensitivity of the Town's Total Pension Liability to Changes in the Discount Rate. The following presents the Town's total pension liability calculated using the discount rate of 1.93%, as well as what the Town's total pension liability would be if it were calculated using a discount rate that is 1-percentage-point lower (0.93%) or 1-percentage-point higher (2.93%) than the current rate:

		1%	D	iscount		1%
	Decrease		Decrease F			ncre as e
	((0.93%)		1.93%)	(2.93%)
Total pension liability	\$	445,139	\$	401,279	\$	361,688

Schedule of Changes in Total Pension Liability Law Enforcement Officers' Special Separation Allowance

Law Emoreement Omeers Special Separation	TAILU	wance
Beginning balance	\$	297,305
Service cost		17,054
Interest on the total pension liability		9,524
Differences between expected and actual experience		
in the measurement of the total pension liability		(34,633)
Changes of assumptions and other inputs		122,336
Benefit payments		(10,307)
Ending balance of total pension liability	\$	401,279

NOTES TO THE FINANCIAL STATEMENTS FOR THE YEAR ENDED JUNE 30, 2021

Changes of Assumptions. Changes of assumptions and other inputs reflect a change in the Municipal Bond Index Rate from 3.26% at December 31, 2019 (valuation date) to 1.93% at December 31, 2020 (measurement date).

The plan currently uses mortality tables that vary by age, and health status (i.e. disabled and healthy). The current mortality rates are based on published tables and based on studies that cover significant portions of the U.S. population. The healthy mortality rates also contain a provision to reflect future mortality improvements.

State 401(k) Supplemental Retirement Income Plan

Plan Description. The Town contributes to the Supplemental Retirement Income Plan (the "Plan"), a defined contribution pension plan administered by the Department of State Treasurer and a Board of Trustees. The Plan provides retirement benefits to permanent full-time employees of the Town. Article 5 of G.S. Chapter 135 assigns the authority to establish and amend benefit provisions to the North Carolina General Assembly. The Supplemental Retirement Income Plan for Law Enforcement Officers is included in the Annual Comprehensive Financial Report for the State of North Carolina. The State's Annual Comprehensive Financial Report includes the pension trust fund financial statements for the Internal Revenue Code Section 401(k) plan that includes the Supplemental Retirement Income Plan for Law Enforcement Officers. That report may be obtained by writing to the Office of the State Controller, 1410 Mail Service Center, Raleigh, North Carolina 27699-1410, or by calling (919) 981-5454.

Funding Policy. Article 12E of G.S. Chapter 143 requires the Town to contribute each month an amount equal to 5% of each participating general employee's salary and five percent of each participating law enforcement officer's salary, and all amounts contributed are vested immediately. The law enforcement officers may also make voluntary contributions to the plan. Other employees may also make voluntary contributions to the plan. Contributions for the year ended June 30, 2021 were \$150,401 which consisted of \$108,819 from the Town, and \$41,582 from the employees. No amounts were forfeited.

Total Expense, Liabilities, and Deferred Outflows and Inflows of Resources of Related to Pensions

Following is information related to the proportionate share and pension expense for all pension plans:

	LGERS		LEOSSA		Total	
Proportionate share of net pension						
liability (asset)	\$	1,027,003	\$	-	\$	1,027,003
Proportion of the net pension						
liability (asset)		0.02874%		NA		-
Total pension liability		-		401,279		401,279
Pension expense		360,807		46,427		407,234

NOTES TO THE FINANCIAL STATEMENTS FOR THE YEAR ENDED JUNE 30, 2021

	LGERS		L	EOSSA	 Total
Deferred Outflows of Resources:					
Differences between expected and actual					
experience	\$	129,692	\$	20,848	\$ 150,540
Changes of assumptions		76,429		118,904	195,333
Net difference between projected and					
actual earnings on pension plan					
investments		144,523		-	144,523
Changes in proportion and differences					
between Town contributions and					
proportionate share of contributions		29,124		-	29,124
Town contributions (LGERS) and benefit					
payments and administration costs					
(LEOSSA) subsequent to the					
measurement date		225,204		5,154	 230,358
	\$	604,972	\$	144,906	\$ 749,878
Deferred Inflows of Resources:					
Differences between expected and actual					
experience	\$	-	\$	30,742	\$ 30,742
Changes of assumptions		-		7,464	7,464
Changes in proportion and differences					
between Town contributions and					
proportionate share of contributions		4,978			 4,978
	\$	4,978	\$	38,206	\$ 43,184

Other Post-Employment Benefits – Healthcare Benefits

Plan Description. In addition to providing pension benefits prior to April 14, 2014, the Town has elected to provide limited healthcare benefits to retirees. The Town employees who retire before the age of 65 with thirty (30) years of service with the Town may continue coverage in the Town's group health plan until they reach the age of 65. If enrolled in dependent coverage at the time of retirement, the retiree may continue to purchase dependent coverage at the full cost of the Town's group rates. A separate report was not issued for the plan. The plan is a single-employer defined benefit plan. Employees hired after April 14, 2014 are no longer eligible for this benefit.

NOTES TO THE FINANCIAL STATEMENTS FOR THE YEAR ENDED JUNE 30, 2021

Membership of the plan consisted of the following at June 30, 2019, the date of the latest actuarial valuation:

Retirees and dependents receiving benefits	1
Active plan members	31
Total	32

Funding Policy. The Town will contribute \$108 per month toward the cost of the retiree's health insurance premium until the retiree becomes eligible for Medicare. Healthcare and prescription drug coverage are provided in the Town's retiree healthcare plan. Eligible retirees may have dental and vision coverage if they pay the full cost of coverage. The retiree may continue dependent coverage (and pay the full cost of this coverage) if enrolled in dependent coverage at the time of retirement. Dependent coverage terminates upon the retiree becoming eligible for Medicare (attaining age 65) or upon the retiree's death, whichever comes first. The Town currently has 1 retiree or their dependents receiving benefits under the plan. Therefore, the full cost of dependent coverage at the Town rates is \$-0-. The Town has chosen to fund the healthcare benefits on a pay-as-you-go basis. One retiree has a special contract that provides his medical plan premium be fully reimbursed by the Town.

Total OPEB Liability

The Town's total OPEB liability of \$48,193 was measured as of June 30, 2020 and was determined by an actuarial valuation as of June 30, 2019.

Actuarial Assumptions and Other Inputs. The total OPEB liability in the June 30, 2019 actuarial valuation was determined using the following actuarial assumptions and other inputs, applied to all periods included in the measurement unless otherwise specified:

Inflation 2.50 percent
Real wage growth 1 percent
Wage inflation 3.50 percent

Salary increases

General employees 3.50 to 7.75 percent Firefighters 3.50 to 7.75 percent Law enforcement officers 3.50 to 7.35 percent

Municipal bond index rate

Prior measurement date 3.50% Measurement date 2.21%

Healthcare cost trend rates

Pre-Medicare Medicinal 7.00% for 2019 decreasing to an ultimate

and Prescription Drug rate of 4.50% by 2026

No trend was applied to the stipend

NOTES TO THE FINANCIAL STATEMENTS FOR THE YEAR ENDED JUNE 30, 2021

The Town selected a Municipal Bond Index Rate equal to the Bond Buyer 20-year General Obligation Bond Index at the last Thursday of June by the Bond Buyer, and the Municipal Bond Index Rate as of the measurement date as the discount rate used to measure the TOL.

Changes in the Total OPEB Liability

		Total OPEB		
	Liability			
Balance at July 1, 2020	\$	56,835		
Changes for the year:				
Service cost		919		
Interest		1,183		
Differences between expected and actual experience		33,441		
Changes of assumptions or other inputs		4,162		
Benefit payments		(48,347)		
Net changes		(8,642)		
Balance at June 30, 2021	\$	48,193		

Changes in assumptions and other inputs reflect a change in the Municipal Bond Index Rate from 3.50% to 2.21%.

Mortality rates were based on the RP-2014 mortality tables, with adjustments for LGERS experience and generational mortality improvements using Scale MP-2015.

The demographic actuarial assumptions for retirement, disability incidence, withdrawal, and salary increases used in the June 30, 2019 valuation were based on the results of an actuarial experience study for the period January 1, 2010 through December 31, 2014, adopted by LGERS.

The remaining actuarial assumptions (e.g., initial per capita costs, health care cost trends, rate of plan participation, rates of plan election, etc.) used in the June 30, 2019 valuation were based on a review of recent plan experience done concurrently with the June 30, 2019 valuation.

Sensitivity of the Total OPEB Liability to Changes in the Discount Rate. The following presents the total OPEB liability of the Town, as well as what the Town's total OPEB liability would be if it were calculated using a discount rate that is 1-percentage-point lower (1.21%) or 1-percentage-point higher (3.21%) than the current discount rate:

		1%	Di	scount	1%		
	Decrease (1.21%)			Rate 2.21%)	Increase (3.21%)		
Total OPEB liability	\$	50,755	\$	48,193	\$	45,779	

NOTES TO THE FINANCIAL STATEMENTS FOR THE YEAR ENDED JUNE 30, 2021

Sensitivity of the Total OPEB Liability to Changes in the Healthcare Cost Trend Rates. The following presents the total OPEB liability of the Town, as well as what the Town's total OPEB liability would be if it were calculated using healthcare cost trend rates that are 1-percentage-point lower or 1-percentage-point higher than the current healthcare cost trend rates:

		1%	1%			
	Decrease		C	urrent	Increase	
Total OPEB liability	\$	48,040	\$	48,193	\$	48,348

OPEB Expense and Deferred Outflows of Resources and Deferred Inflows of Resources Related to OPEB

For the year ended June 30, 2021, the Town recognized OPEB expense of \$10,134. At June 30, 2021, the Town reported deferred outflows of resources and deferred inflows of resources related to OPEB from the following sources:

		eterrea tflows of	Inflows of Resources		
	_	sources			
Differences between expected and actual experience	\$	31,678	\$	209	
Changes of assumptions		3,731		1,822	
Total	\$	35,409	\$	2,031	

Other amounts reported as deferred inflows and outflows of resources related to OPEB will be recognized in OPEB expense as follows:

Year Ending	
June 30	 Total
2022	\$ 4,427
2023	4,427
2024	4,427
2025	4,427
2026	4,427
Thereafter	 11,243
Total	\$ 33,378

NOTES TO THE FINANCIAL STATEMENTS FOR THE YEAR ENDED JUNE 30, 2021

Payables

Payables at the government-wide level at June 30, 2021 were as follows:

			Sal	aries and		
	Vendors Bo			Bene fits	 Total	
Governmental Activities:						
General Fund	\$	63,922	\$	143,238	\$ 207,160	
Other governmental funds		459		-	459	
Airport Capital Projects Ordinance Fund		425,382		_	 425,382	
Total governmental activities	\$	489,763	\$	143,238	\$ 633,001	
Business-Type Activities:						
Water Fund	\$	87,095	\$	10,650	\$ 97,745	

Deferred Outflows and Inflows of Resources

Deferred outflows of resources are comprised of the following:

Source	 Amount			
Pension deferrals	\$ 749,878			
OPEB deferrals	 35,409			
Total	\$ 785,287			

Deferred inflows of resources at year-end are comprised of the following:

Source	Amount		
Property taxes receivable (General Fund)	\$	125,271	
Property taxes receivable (Municipal Service			
District Fund)		1,218	
Prepaid taxes not yet earned (General Fund)		3,025	
Grant receivable (Airport Capital			
Projects Ordinance Fund)		5,538	
Pension deferrals		43,184	
OPEB deferrals		2,031	
Total	\$	180,267	

NOTES TO THE FINANCIAL STATEMENTS FOR THE YEAR ENDED JUNE 30, 2021

Risk Management

The Town is exposed to various risks of loss related to torts; theft of, damage to, and destruction of assets; errors and omissions; injuries to employees; and natural disasters. The Town carries commercial insurance coverage for all risks of loss. There have been no significant reductions in insurance coverage in the prior year, and settled claims resulting from these risks have not exceeded coverage in any to the past three fiscal years. The Town has workers' compensation coverage up to the statutory limit and employee health coverage up to an unlimited lifetime limit.

The Town does not carry flood insurance due to its geographic location.

In accordance with G.S. 159-29, the Town's employees that have access to \$100 or more at any given time of the Town's funds are performance bonded through a commercial surety bond. The Finance Officer and the Tax Collector are individually bonded for \$50,000. The remaining employees that have access to funds are bonded under a blanket bond for \$25,000.

Contingent Liabilities

At June 30, 2021, the Town was a defendant to various lawsuits. Management believes that the ultimate outcome of these legal matters will not have a material adverse effect on the financial position of the Town.

Long-Term Debt

Installment Purchases

Installment purchase notes payable at June 30, 2021 are comprised of the following individual notes:

Governmental Activities:

\$578,957 installment purchase dated March 21, 2014 for the purchase of	
equipment; due in annual installments of \$49,088 including interest at 2.37%	
through May 1, 2022	\$ 47,952
\$177,000 installment purchase dated March 21, 2014 for the purchase of equipment; due in annual installments of \$21,615, plus interest at 2.37%	
through May 1, 2022	 21,116
Total governmental activities	\$ 69,068

NOTES TO THE FINANCIAL STATEMENTS FOR THE YEAR ENDED JUNE 30, 2021

The Town's outstanding installment purchase debt from direct placements related to governmental activities of \$47,952 are secured with the equipment. The Town's outstanding installment purchase debt from direct placements related to governmental-type activities of \$47,952, contain provisions that an event of default would result in (1) the unpaid principal components of the installment payments immediately due and payable, (2) proceed by appropriate court action to enforce the Town's performance of the applicable covenants of the agreement or to recover for the breach and (3) avail itself of all available remedies under the agreement, including execution and recovery of attorney's fees and other expenses.

The Town's outstanding installment purchase debt from direct placements related to governmental activities of \$21,116 are secured with the equipment. The Town's outstanding installment purchase debt from direct placements related to governmental-type activities of \$21,116, contain provisions that an event of default would result in (1) the unpaid principal components of the installment payments immediately due and payable, (2) proceed by appropriate court action to enforce the Town's performance of the applicable covenants of the agreement or to recover for the breach and (3) avail itself of all available remedies under the agreement, including execution and recovery of attorney's fees and other expenses.

Business-Type Activities:

\$1,275,000	installment	loan	dated	August	7,	2009	for	the	Regional	Sewer
Project; due	in annual in	stalln	nents o	f \$86,67	5, iı	ncludir	ng pi	incij	pal and int	erest at
2.95% throu	ugh October,	2029	. The	loan is s	ecu	red by	the	site	and equipr	nent of
the project.										

\$ 675,101

\$1,657,478 installment loan dated March 27, 2019 for the Raw Water Improvements Project; due in annual installments of \$82,974, including interest at 1.84% through May, 2039.

1,491,730

Total business-type activities

\$ 2,166,831

The Town's outstanding installment purchase debt from direct placements related to business-type activities of \$675,101 are secured with the equipment and all moneys on deposit from time to time in the Project Fund. The Town's outstanding installment purchase debt from direct placements related to business-type activities of \$675,101, contain provisions that an event of default would result in (1) the unpaid principal components of the installment payments immediately due and payable, (2) proceed by appropriate court action to enforce the Town's performance of the applicable covenants of the agreement or to recover for the breach, (3) avail itself of all available remedies under the agreement, including execution and recovery of attorney's fees and other expenses and (4) pay over any balance remaining in the Project Fund to be applied against outstanding required payments in any manner YVB may reasonably seem appropriate.

NOTES TO THE FINANCIAL STATEMENTS FOR THE YEAR ENDED JUNE 30, 2021

The Town's outstanding installment purchase debt from direct borrowings related to business-type activities of \$1,491,730 are secured with the water infrastructure. The Town's outstanding installment purchase debt from direct borrowings related to business-type activities of \$1,491,730, contain provisions that an event of default would result in immediate repayment of note in whole and any further commitment of funds may be withdrawn.

The future minimum payments of the installment purchase as of June 30, 2021 are as follows:

Year Ending	Governmental Activities			B	usiness-Ty	ype Activities			
June 30	P	Principal		Interest]	Principal		Interest	
2022	\$	69,068	\$	1,637	\$	149,357	\$	47,640	
2023		-		-		151,346		44,127	
2024		-		-		153,394		40,554	
2025		-		-		155,464		35,433	
2026		-		-		157,674		33,224	
2027-2031		-		-		736,606		108,332	
2032-2036		-		-		414,370		45,746	
2036-2039		_		_		248,620		9,149	
Total	\$	69,068	\$	1,637	\$	2,166,831	\$	316,565	

Changes in Long-Term Liabilities

During the year ended June 30, 2021, the following changes occurred in long-term obligations:

	Ju	ly 1, 2020	A	dditions	Retirements		Jui	ne 30, 2021	Current Portion of Balance		
Governmental Activities:											
Notes from direct placements	\$	136,535	\$	-	\$	(67,467)	\$	69,068	\$	69,068	
Compensated absences		208,422		135,916		(98,388)		245,950		122,975	
Net pension obligation (LGERS)		680,623		264,220		-		944,843		-	
Total OPEB liability		56,835		39,705		(48,347)		48,193		-	
Total pension liability (LEOSSA)		297,305		114,281		(10,307)		401,279			
Total governmental activities	\$	1,379,720	\$	554,122	\$	(224,509)	\$	1,709,333	\$	192,043	
Business-Type Activities:											
Notes from direct placements											
and direct borrowings	\$	2,394,915	\$	=	\$	(228,084)	\$	2,166,831	\$	149,357	
Net pension obligation (LGERS)		59,184		22,976		-		82,160		-	
Compensated absences		19,863		7,182		(7,456)		19,589		9,795	
Total business-type activities	\$	2,473,962	\$	30,158	\$	(235,540)	\$	2,268,580	\$	159,152	

Compensated absences and pension obligation liabilities have typically been liquidated in the General Fund.

At June 30, 2021, the Town had a legal debt margin of \$40,710,947.

NOTES TO THE FINANCIAL STATEMENTS FOR THE YEAR ENDED JUNE 30, 2021

Interfund Balances and Activity

Transfers to/from other funds during the year ended June 30, 2021, consisted of the following:

Transfer from the General Fund to the Capital Project Fund for required local match \$83,049

Transfer from the Water Fund to the Water Capital Project Fund to close the project (20,810)

3. Joint Ventures

The Town and the members of the Town's fire department each appoint two members to the five-member local Board of Trustees for the Firemen's Relief Fund. The State Insurance Commissioner appoints one additional member to the local Board of Trustees. The Firemen's Relief Fund is funded by a portion of the fire and lightening insurance premiums that insurers remit to the state. The state passes these monies to the local Board of the Firemen's Relief Fund. The funds are used to assist firefighters in various ways. The Town obtains an ongoing financial benefit from the Fund for the on-behalf payments for salaries and fringe benefits made to members of the Town's fire department by the Board of Trustees. The participating governments do not have any equity interest in the joint venture, so no equity has been reflected in the financial statements at June 30, 2021. The Firemen's Relief Fund does not issue separate audited financial statements. Instead, the local Board of Trustees files an annual financial report with the State Firemen's Association. This report can be obtained from the Association at 323 West Jones Street, Suite 401, Raleigh, North Carolina 27603.

Related Party Transactions

During fiscal year ended June 30, 2021, the Town of Elkin remitted \$154,257 which is the collection fee of 3% of gross receipts derived from the rental of any room, lodging, or accommodation furnished by a hotel, motel, inn, tourist camp, or similar place within the Town.

During fiscal year ended June 30, 2021, the Town of Elkin received \$125,000 from the ABC Board, to be used for related expenses. The Town of Elkin also had a \$10,623 due from the ABC Board, to be used for related expenses.

4. On-Behalf Payments for Fringe Benefits and Salaries

Also, the Town has recognized as a revenue and an expenditure on-behalf payments for fringe benefits and salaries of \$9,600 for the salary supplement and stipend benefits paid to eligible firemen by the local board of trustees of the Firefighter's Relief Fund during the fiscal year ended June 30, 2021. Under state law, the local board of trustees for the Fund receives an amount each year that the Board may use as its own discretion for eligible firefighters or their departments.

NOTES TO THE FINANCIAL STATEMENTS FOR THE YEAR ENDED JUNE 30, 2021

5. Jointly Governed Organizations

Piedmont Triad Council of Governments

The Town, in conjunction with five counties and 21 other municipalities, established the Northwest Piedmont Council of Governments (the "Council"). The participating governments established the Council to coordinate various funding received from federal and state agencies. Each participating government appoints one member to the Council's governing board. The Town paid membership fees of \$1,494 to the Council during the fiscal year ended June 30, 2021.

Yadkin Valley Sewer Authority

The Yadkin Valley Sewer Authority (the "YVSA") was formed on April 19, 2006 by the Town of Elkin (Surry County), the Town of Jonesville (Yadkin County), and the Town of Ronda (Wilkes County) by authority established by Article 1 of Chapter 162A of the General Statutes of North Carolina. The YVSA's Board is comprised of five members, with one of the members acting as chairperson. In accordance with the YVSA By-laws, there shall be five voting members of the Board, with two appointed by the Elkin Town Council, two appointed by the Jonesville Town Council, and one appointed by the Ronda Town Council. The Town loaned \$-0- to the YVSA during the fiscal year ended June 30, 2021. The Authority by interlocal agreement and by Board action, has agreed to repay annual payments on another loan that was entered into on behalf of the Authority during the start-up phase. These amounts will not be paid until the Authority reaches a 50% fund balance (per Interlocal Agreement, Article VIII, Section 9.4(a)(ii)(B) page 23). In addition to the above, the YVSA will, beginning on the fifth anniversary of the Operation Date, reimburse Elkin for simple interest accrued at the rate of four percent (4%) per annum on the outstanding aggregate amount of the Prior Elkin Project Loan Payments not previously reimbursed by the YVSA (per Interlocal Agreement Article VIII, Section 9.4(a)(ii)(C) page 23). If the YVSA has an unpaid balance remaining from its reimbursement to the Town for their post-startup contributions at fiscal year 2025-2026, the YVSA and the Town will negotiate a schedule for the payback of the outstanding balance to the Town at that time.

Reimbursement of Loan Payments and Expenses:

	Payment	P	'ayme nt
	Dates	A	mounts
Additional annual cash contributions made by the	FY 2011	\$	84,375
Town of Elkin, which will be repaid once YVSA reaches	FY 2012		100,000
a minimum fund balance of 50% per interlocal agreement	FY 2013		50,000
		\$	234,375

NOTES TO THE FINANCIAL STATEMENTS FOR THE YEAR ENDED JUNE 30, 2021

6. Summary Disclosure of Significant Contingencies

Federal and State-Assisted Programs

The Town has received proceeds from several federal and state grants. Periodic audits of these grants are required, and certain costs may be questioned as not being appropriate expenditures under the grant agreements. Such audits could result in the refund of grant monies to the grantor agencies. Management believes that any required refunds will be immaterial. No provision has been made in the accompanying financial statements for the refund of grant monies.

Coronavirus Disease (COVID-19)

During the fiscal year 2020, the World Health Organization declared the spread of Coronavirus Disease (COVID-19) a worldwide pandemic. The COVID-19 pandemic has had significant effects on global markets, supply chains, businesses, and communities. Specific to the Town, COVID-19 is expected to impact various parts of its fiscal year 2021-22 operations and financial results. Management believes the Town is taking appropriate actions to mitigate the negative impact. However, the full impact of COVID-19 is unknown and cannot be reasonably estimated as events associated with the pandemic continue to develop.

Subsequent Events

The Town of Elkin was awarded \$1,278,296 from the Federal American Rescue Plan (ARP). Subsequent to year end the Town of Elkin received \$639,148, the remaining amount of \$639,148 is expected to be received within the next 12 months.

7. Restatements

Change in Accounting Principle

The Town implemented Governmental Account Standards Board (GASB) Statement No. 84, Fiduciary Activities, effective July 1, 2020. The statement establishes criteria for identifying fiduciary activities of all state and local governments and provides guidance on how to report fiduciary activities within the financial statements. The focus of the criteria generally is on (1) whether a government is controlling the assets of the fiduciary activity and (2) the beneficiaries with whom a fiduciary relationship exists. Separate criteria are included to identify fiduciary component units and postemployment benefit arrangements that are fiduciary activities. The statement also describes four fiduciary funds that should be reported if criteria outlined in the statement are met: (1) pension (and other employee benefit) trust funds, (2) investment trust funds, (3) private-purpose trust funds, and (4) custodial funds. The use of agency funds was eliminated. The statement also provides for recognition of a liability to the beneficiaries in a fiduciary fund when an event has occurred that compels the government to disburse fiduciary resources.

As part of implementing the statement, the Town performed a comprehensive review of its fiduciary relationships and applied the criteria within the guidance. As a result, net position was restated as of the beginning of the fiscal year for the single fiduciary fund within the Town by \$35,432.

NOTES TO THE FINANCIAL STATEMENTS FOR THE YEAR ENDED JUNE 30, 2021

Prior Period Adjustment

During the fiscal year ended June 30, 2021, the Town determined that certain prior year revenues that were subject to accrual in the General Fund, on a modified accrual basis of accounting, had been omitted. Therefore, an adjustment to beginning fund balance has been recorded to account for those accruals, the net effect of which increased beginning fund balance by \$250,000. These revenues were properly accrued in the government-wide statements; therefore, beginning net position was not affected. Additionally, the Town determined certain capital assets were not properly added in the year of acquisition. Beginning capital asset balances and related net position balances have been adjusted for that reporting error in the amount of \$337,379 for governmental activities.



SCHEDULE OF CHANGES IN TOTAL PENSION LIABILITY LAW ENFORCEMENT OFFICERS' SPECIAL SEPARATION ALLOWANCE LAST FIVE FISCAL YEARS

Law Enforcement Officers' Special Separation Allowance

	2021		2020	2019		2018		2017
Beginning balance	\$	297,305	\$ 248,755	\$	260,919	\$	227,704	\$ 223,448
Service cost		17,054	14,917		14,981		14,434	13,278
Interest on the total pension liability		9,524	8,769		7,911		8,581	7,784
Difference between expected and actual experience								
in the measurement of the total pension liability		(34,633)	29,953		(2,348)		1,069	-
Changes of assumptions and other inputs		122,336	10,629		(11,579)		19,953	(5,984)
Benefit payments		(10,307)	(15,718)		(21,129)		(10,822)	(10,822)
Ending balance of the total pension liability	\$	401,279	\$ 297,305	\$	248,755	\$	260,919	\$ 227,704

The amounts presented for each fiscal year were determined as of the prior fiscal year ending December 31.

^{*} Pension schedules in the required supplementary information are intended to show information for ten years and that additional years' information will be displayed as it becomes available.

SCHEDULE OF TOTAL PENSION LIABILITY AS A PERCENTAGE OF COVERED PAYROLL LAW ENFORCEMENT OFFICERS' SPECIAL SEPARATION ALLOWANCE LAST FIVE FISCAL YEARS

Law Enforcement Officers' Special Separation Allowance

	2021		2020		2019		2018		2017	
Total pension liability Covered payroll	\$	401,279 724,363	\$	297,305 694,991	\$	248,755 654,928	\$	260,919 671,442	\$	227,704 554,774
Total pension liability as a percentage of covered payroll		55.40%		42.78%		37.98%		38.86%		41.04%

Notes to the Schedules:

The Town of Elkin has no assets accumulated in a trust that meets the criteria in paragraph 4 of GASB Statement 73 to pay related benefits.

Pension schedules in the required supplementary information are intended to show information for ten years and that additional years' information will be displayed as it becomes available.

OTHER POST-EMPLOYMENT BENEFITS REQUIRED SUPPLEMENTARY INFORMATION SCHEDULE OF CHANGES IN THE TOTAL OPEB LIABILITY AND RELATED RATIOS LAST FOUR FISCAL YEARS

Other Post-Employment Benefits

	2021	2020	2019	2018
Service cost	\$ 919	\$ 1,210	\$ 1,258	\$ 1,373
Interest	1,183	1,190	1,373	1,138
Changes of benefit terms	-	30,416	-	-
Differences between expected and actual experience	33,441	2,789	(293)	-
Changes of assumptions or other inputs	4,162	73	(1,026)	(1,766)
Benefit payments	 (48,347)	 (18,714)	 	 _
Net change in total OPEB liability	(8,642)	16,964	1,312	745
Total OPEB liability - beginning	 56,835	39,871	 38,559	 37,814
Total OPEB liability - ending	\$ 48,193	\$ 56,835	\$ 39,871	\$ 38,559
Covered payroll	\$ 1,220,472	\$ 1,220,472	\$ 1,841,351	\$ 1,841,351
Total OPEB liability as a percentage of covered payroll	3.95%	4.66%	2.17%	2.09%

Notes to the Required Schedules:

Changes of Assumptions: Changes of assumptions and other inputs reflect the effects of changes in the discount rate of each period. The following are the discount rates used in each period:

Fiscal Year	Rate
2018	3.56%
2019	3.89%
2020	3.50%
2021	2.21%

This schedule is intended to show information for ten years. Additional years' information will be displayed as it becomes available.

TOWN OF ELKIN'S PROPORTIONATE SHARE OF NET PENSION LIABILITY (ASSET) REQUIRED SUPPLEMENTARY INFORMATION LAST EIGHT FISCAL YEARS*

Local Government Employees' Retirement System

	2021	2020	2019	2018
Elkin's proportion of the net pension liability (asset) (%)	0.02874%	0.02709%	0.02908%	0.02965%
Elkin's proportion of the net pension liability (asset) (\$)	\$ 1,027,003	\$ 739,807	\$ 689,877	\$ 452,970
Elkin's covered payroll	\$ 2,052,817	\$ 1,961,381	\$ 1,932,956	\$ 1,876,646
Elkin's proportionate share of the net pension liability (asset) as a percentage of its covered payroll	50.03%	37.72%	35.69%	24.14%
Plan fiduciary net position as a percentage of the total pension liability**	88.61%	90.86%	91.63%	94.18%

^{*} The amounts presented for each fiscal year were determined as of the prior fiscal year ending June 30.

Pension schedules in the required supplementary information are intended to show information for ten years and that additional years' information will be displayed as it becomes available.

^{**} This will be the same percentage for all participant employers in the LGERS plan.

TOWN OF ELKIN'S PROPORTIONATE SHARE OF NET PENSION LIABILITY (ASSET) REQUIRED SUPPLEMENTARY INFORMATION LAST EIGHT FISCAL YEARS*

Local Government Employees' Retirement System

	_	2017	2016	2015	2014
Elkin's proportion of the net pension liability (asset) (%)		0.03002%	0.03182%	0.03200%	0.03130%
Elkin's proportion of the net pension liability (asset) (\$)	\$	637,125	\$ 142,806	\$ (188,719)	\$ 377,285
Elkin's covered payroll	\$	1,805,563	\$ 1,833,612	\$ 1,809,647	\$ 1,599,190
Elkin's proportionate share of the net pension liability (asset) as a percentage of its covered payroll		35.29%	7.79%	-10.43%	23.59%
Plan fiduciary net position as a percentage of the total pension liability**		91.47%	98.09%	102.64%	94.35%

TOWN OF ELKIN'S CONTRIBUTIONS REQUIRED SUPPLEMENTARY INFORMATION LAST EIGHT FISCAL YEARS

Local Government Employees' Retirement System

Edeal Governmen	 ipiojees ite	, , , , ,	ement syste				
	 2021		2020	2019		2018	
Contractually required contribution	\$ 225,204	\$	190,700	\$	158,096	\$	150,835
Contributions in relation to the contractually required contribution	 225,204		190,700		158,096		150,835
Contribution deficiency (excess)	\$ 	\$		\$		\$	
Elkin's covered payroll	\$ 2,151,855	\$	2,052,817	\$	1,961,381	\$	1,932,956
Contributions as a percentage of covered payroll	10.47%		9.29%		8.06%		7.80%

Pension schedules in the required supplementary information are intended to show information for ten years and that additional years' information will be displayed as it becomes available.

TOWN OF ELKIN'S CONTRIBUTIONS REQUIRED SUPPLEMENTARY INFORMATION LAST EIGHT FISCAL YEARS

Local Government Employees' Retirement System

	2017 2016 2015 2014							
Contractually required contribution	\$	142,142	\$	124,649	\$	131,698	\$	129,194
Contributions in relation to the contractually required contribution		142,142		124,649		131,698		129,194
Contribution deficiency (excess)	\$		\$		\$		\$	
Elkin's covered payroll	\$	1,876,646	\$	1,805,563	\$	1,833,612	\$	1,809,647
Contributions as a percentage of covered payroll		7.57%		6.90%		7.18%		7.14%

	Final Budget			Actual	Variance Over/Under	
Revenues:						
Ad Valorem Taxes:						
Current year	\$	2,490,193	\$	2,570,636	\$	80,443
Prior year		180,302		235,727		55,425
Penalties and interest		10,650		26,753		16,103
Total		2,681,145		2,833,116		151,971
Other Taxes and Licenses:						
Motor vehicle fees		7,285		8,261		976
Privilege license				1,005		1,005
Total		7,285	_	9,266		1,981
Unrestricted Intergovernmental Revenues:						
Local option sales tax		1,118,480		1,368,970		250,490
Utility/telecommunications franchise tax		427,000		400,062		(26,938)
ABC revenue		50,000		145,620		95,620
Beer and wine		18,000		17,136		(864)
Total		1,613,480		1,931,788		318,308
Restricted Intergovernmental Revenues:						
Powell Bill allocation		125,000		119,096		(5,904)
School resource officer		100,849		102,984		2,135
Other grant revenues		380,003		360,480		(19,523)
Forfeitures, seizures, and judgments		500		214		(286)
Total		606,352		582,774		(23,578)
Total intergovernmental revenues		2,219,832		2,514,562		294,730
Sales and Services:						
Recreation		243,850		138,706		(105,144)
Garbage, leaf, limb, and recycling fees		281,064		329,528		48,464
Airport		219,100		219,114		14
Total		744,014		687,348		(56,666)
Permits and Fees:						
Fire inspection fees		792		4,190		3,398
Zoning fees		3,000		6,355		3,355
Court costs and fees		1,250		1,709		459
Total		5,042		12,254		7,212
				·		

Investment Earnings: 1 25,729 3,319 (22,410) Other Revenues: 325,000 251,762 1,762 Sale of surplus property 250,000 251,762 1,762 Donations 114,620 124,115 9,495 Missellaneous 439,896 539,985 100,089 Total 439,896 539,985 100,089 Total revenues 6,122,943 6,599,850 476,907 Total revenues 8,122,943 6,599,850 476,907 Earnera Governues Eogenatives Eogenatives Eogenatives Earnera Governments Eogenation Englis 21,130 21,127 3 3 15 2 10 3,155 15 15 10 2 1,127 3 3 15 20 48,944 3,152 15 10 20 20,132 21,488 16 16 16 20 225,013 21,488 1		Final Budget	Actual	Variance Over/Under
Other Revenues: 250,000 251,762 1,762 Donations 114,620 124,115 9,495 Misscellaneous 75,276 164,108 88,832 Total 439,896 539,985 100,089 Total revenues 6,122,943 6,599,850 476,907 Expenditures Concrain Goody: Salaries and employee benefits 21,130 21,127 3 Operating expenditures 52,096 48,944 3,152 Total 73,226 70,071 3,155 Concraing expenditures 246,502 225,013 21,489 Operating expenditures 45,529 45,366 163 Operating expenditures 246,502 225,013 21,489 Total 198,628 198,186 442 Operating expenditures 12,990 10,328 2,662 Total 21,1618 208,514 3,104 Finance: S	Investment Earnings:			
Sale of surplus property 250,000 251,762 1,762 Donations 114,620 124,115 9,495 Miscellaneous 439,896 539,985 100,089 Total 439,896 539,985 100,089 Expenditures: General Government: General Government: Salaries and employee benefits 21,130 21,127 3 Operating expenditures 52,096 48,944 3,152 Total 73,226 70,071 3,152 General Services: Salaries and employee benefits 45,529 45,366 163 Operating expenditures 246,502 225,013 21,489 Total 198,628 198,186 442 Operating expenditures 12,990 10,328 2,662 Total 211,618 208,514 3,104 Finance: Salaries and employee benefits 207,760 206,635 1,125 Operating expenditures 80,235	Interest on investments	25,729	3,319	(22,410)
Donations 114,620 124,115 9,495 Miscellaneous 75,276 164,108 88,832 Total 439,896 539,985 100,089 Total revenues 6,122,943 6,599,850 476,907 Expenditures: Coverning Body: Salaries and employee benefits 21,130 21,127 3 Operating expenditures 52,096 48,944 3,152 Total 73,226 70,071 3,155 Concral Services: Salaries and employee benefits 45,529 45,366 163 Operating expenditures 246,502 225,013 21,489 Total 292,031 270,379 21,652 Administration: Salaries and employee benefits 198,628 198,186 442 Operating expenditures 12,990 10,328 2,662 Total 207,760 206,635 1,125 Salaries and employee benefits 207,760 206,635 4,170	Other Revenues:			
Miscellaneous 75,276 164,108 88,832 Total 439,896 539,985 100,089 Total revenues 6,122,943 6,599,850 476,907 Expenditures Coperating Body: Salaries and employee benefits 21,130 21,127 3 Operating expenditures 52,096 48,944 3,152 Total 73,226 70,071 3,155 General Services: Salaries and employee benefits 45,529 45,366 163 Operating expenditures 246,502 225,013 21,489 Total 292,031 270,379 21,652 Administration: Salaries and employee benefits 198,628 198,186 442 Operating expenditures 12,990 10,328 2,662 Total 207,760 206,635 1,125 Operating expenditures 80,235 76,065 4,170 Total 287,995 282,700 5,295	Sale of surplus property	250,000	251,762	1,762
Total 439,896 539,885 100,089 Total revenues 6,122,943 6,599,850 476,907 Expenditures: General Government: 8 8 8 10,000	Donations	114,620	124,115	9,495
Total revenues 6,122,943 6,599,850 476,907 Expenditures: Coverning Body: Salaries and employee benefits 21,130 21,127 3 Operating expenditures 52,096 48,944 3,152 Total 73,226 70,071 3,155 Ceneral Services: Salaries and employee benefits 45,529 45,366 163 Operating expenditures 246,502 225,013 21,489 Total 292,031 270,379 21,652 Administration: Salaries and employee benefits 198,628 198,186 442 Operating expenditures 12,990 10,328 2,662 Total 211,618 208,514 3,104 Finance: Salaries and employee benefits 207,760 206,635 1,125 Operating expeditures 80,235 76,065 4,170 Total 287,995 282,700 5,295 Legal: 17,137 17,136 1 Sal	Miscellaneous	75,276	164,108	88,832
Expenditures: General Government: Governing Body: 21,130 21,127 3 Salaries and employee benefits 52,096 48,944 3,152 Total 73,226 70,071 3,155 General Services: Salaries and employee benefits 45,529 45,366 163 Operating expenditures 246,502 225,013 21,489 Total 292,031 270,379 21,652 Administration: Salaries and employee benefits 198,628 198,186 442 Operating expenditures 12,990 10,328 2,662 Total 211,618 208,514 3,104 Finance: Salaries and employee benefits 207,760 206,635 1,125 Operating expeditures 80,235 76,065 4,170 Total 287,995 282,700 5,295 Legal: Salaries and employee benefits 17,137 17,136 1	Total	439,896	539,985	100,089
General Government: Governing Body: 21,130 21,127 3 Salaries and employee benefits 52,096 48,944 3,152 Total 73,226 70,071 3,155 General Services: Salaries and employee benefits 45,529 45,366 163 Operating expenditures 246,502 225,013 21,489 Total 292,031 270,379 21,652 Administration: 3 198,628 198,186 442 Operating expenditures 12,990 10,328 2,662 Total 211,618 208,514 3,104 Finance: Salaries and employee benefits 207,760 206,635 1,125 Operating expeditures 80,235 76,065 4,170 Total 287,995 282,700 5,295 Legal: 3 17,137 17,136 1 Operating expenditures 5,499 4,949 550 Total 22,636 22,0	Total revenues	6,122,943	6,599,850	476,907
Governing Body: Salaries and employee benefits 21,130 21,127 3 Operating expenditures 52,096 48,944 3,152 Total 73,226 70,071 3,155 General Services: Salaries and employee benefits 45,529 45,366 163 Operating expenditures 246,502 225,013 21,489 Total 292,031 270,379 21,652 Administration: 3 198,186 442 Operating expenditures 12,990 10,328 2,662 Total 207,760 206,635 1,125 Salaries and employee benefits 80,235 76,065 4,170 Total 287,995 282,700 5,295 Legal: Salaries and employee benefits 17,137 17,136 1 Operating expenditures 5,499 4,949 550 Total 22,636 22,085 551 Main Street: 3 4,486 64,839	Expenditures:			
Salaries and employee benefits 21,130 21,127 3 Operating expenditures 52,096 48,944 3,152 Total 73,226 70,071 3,155 General Services: Salaries and employee benefits 45,529 45,366 163 Operating expenditures 246,502 225,013 21,489 Total 292,031 270,379 21,652 Administration: Salaries and employee benefits 198,628 198,186 442 Operating expenditures 12,990 10,328 2,662 Total 211,618 208,514 3,104 Finance: Salaries and employee benefits 207,760 206,635 1,125 Operating expeditures 80,235 76,065 4,170 Total 287,995 282,700 5,295 Legal: Salaries and employee benefits 17,137 17,136 1 Operating expenditures 5,499 4,949 550 Total				
Operating expenditures 52,096 48,944 3,152 Total 73,226 70,071 3,155 General Services: Salaries and employee benefits 45,529 45,366 163 Operating expenditures 246,502 225,013 21,489 Total 292,031 270,379 21,652 Administration: Salaries and employee benefits 198,628 198,186 442 Operating expenditures 12,990 10,328 2,662 Total 211,618 208,514 3,104 Finance: Salaries and employee benefits 207,760 206,635 1,125 Operating expeditures 80,235 76,065 4,170 Total 287,995 282,700 5,295 Legal: Salaries and employee benefits 17,137 17,136 1 Operating expenditures 5,499 4,949 550 Total 22,636 22,085 551 Mai		21 130	21 127	3
Total 73,226 70,071 3,155 General Services: Salaries and employee benefits 45,529 45,366 163 Operating expenditures 246,502 225,013 21,489 Total 292,031 270,379 21,652 Administration: 3198,628 198,186 442 Operating expenditures 12,990 10,328 2,662 Total 211,618 208,514 3,104 Finance: Salaries and employee benefits 207,760 206,635 1,125 Operating expeditures 80,235 76,065 4,170 Total 287,995 282,700 5,295 Legal: Salaries and employee benefits 17,137 17,136 1 Operating expenditures 5,499 4,949 550 Total 22,636 22,085 551 Main Street: Salaries and employee benefits 64,986 64,839 147 Operating expenditures 9,085 5,411 3,674				
General Services: Salaries and employee benefits 45,529 45,366 163 Operating expenditures 246,502 225,013 21,489 Total 292,031 270,379 21,652 Administration: Salaries and employee benefits 198,628 198,186 442 Operating expenditures 12,990 10,328 2,662 Total 211,618 208,514 3,104 Finance: Salaries and employee benefits 207,760 206,635 1,125 Operating expeditures 80,235 76,065 4,170 Total 287,995 282,700 5,295 Legal: Salaries and employee benefits 17,137 17,136 1 Operating expenditures 5,499 4,949 550 Total 22,636 22,085 551 Main Street: Salaries and employee benefits 64,986 64,839 147 Operating expenditures 9,085 5,411 3,674	1 6 1			
Salaries and employee benefits 45,529 45,366 163 Operating expenditures 246,502 225,013 21,489 Total 292,031 270,379 21,652 Administration: Salaries and employee benefits 198,628 198,186 442 Operating expenditures 12,990 10,328 2,662 Total 211,618 208,514 3,104 Finance: Salaries and employee benefits 207,760 206,635 1,125 Operating expeditures 80,235 76,065 4,170 Total 287,995 282,700 5,295 Legal: Salaries and employee benefits 17,137 17,136 1 Operating expenditures 5,499 4,949 550 Total 22,636 22,085 551 Main Street: Salaries and employee benefits 64,986 64,839 147 Operating expenditures 64,986 64,839 147 Operating expenditures 9,085 5,411 3,674	Total		70,071	3,133
Operating expenditures 246,502 225,013 21,489 Total 292,031 270,379 21,652 Administration: Salaries and employee benefits 198,628 198,186 442 Operating expenditures 12,990 10,328 2,662 Total 211,618 208,514 3,104 Finance: Salaries and employee benefits 207,760 206,635 1,125 Operating expeditures 80,235 76,065 4,170 Total 287,995 282,700 5,295 Legal: Salaries and employee benefits 17,137 17,136 1 Operating expenditures 5,499 4,949 550 Total 22,636 22,085 551 Main Street: Salaries and employee benefits 64,986 64,839 147 Operating expenditures 9,085 5,411 3,674				
Total 292,031 270,379 21,652 Administration: Salaries and employee benefits 198,628 198,186 442 Operating expenditures 12,990 10,328 2,662 Total 211,618 208,514 3,104 Finance: Salaries and employee benefits 207,760 206,635 1,125 Operating expeditures 80,235 76,065 4,170 Total 287,995 282,700 5,295 Legal: Salaries and employee benefits 17,137 17,136 1 Operating expenditures 5,499 4,949 550 Total 22,636 22,085 551 Main Street: Salaries and employee benefits 64,986 64,839 147 Operating expenditures 9,085 5,411 3,674	Salaries and employee benefits	45,529	45,366	163
Administration: Salaries and employee benefits 198,628 198,186 442 Operating expenditures 12,990 10,328 2,662 Total 211,618 208,514 3,104 Finance: Salaries and employee benefits 207,760 206,635 1,125 Operating expeditures 80,235 76,065 4,170 Total 287,995 282,700 5,295 Legal: Salaries and employee benefits 17,137 17,136 1 Operating expenditures 5,499 4,949 550 Total 22,636 22,085 551 Main Street: Salaries and employee benefits 64,986 64,839 147 Operating expenditures 9,085 5,411 3,674	Operating expenditures		225,013	21,489
Salaries and employee benefits 198,628 198,186 442 Operating expenditures 12,990 10,328 2,662 Total 211,618 208,514 3,104 Finance: Salaries and employee benefits 207,760 206,635 1,125 Operating expeditures 80,235 76,065 4,170 Total 287,995 282,700 5,295 Legal: Salaries and employee benefits 17,137 17,136 1 Operating expenditures 5,499 4,949 550 Total 22,636 22,085 551 Main Street: Salaries and employee benefits 64,986 64,839 147 Operating expenditures 9,085 5,411 3,674	Total	292,031	270,379	21,652
Operating expenditures 12,990 10,328 2,662 Total 211,618 208,514 3,104 Finance: Salaries and employee benefits 207,760 206,635 1,125 Operating expeditures 80,235 76,065 4,170 Total 287,995 282,700 5,295 Legal: Salaries and employee benefits 17,137 17,136 1 Operating expenditures 5,499 4,949 550 Total 22,636 22,085 551 Main Street: Salaries and employee benefits 64,986 64,839 147 Operating expenditures 9,085 5,411 3,674	Administration:			
Operating expenditures 12,990 10,328 2,662 Total 211,618 208,514 3,104 Finance: Salaries and employee benefits 207,760 206,635 1,125 Operating expeditures 80,235 76,065 4,170 Total 287,995 282,700 5,295 Legal: Salaries and employee benefits 17,137 17,136 1 Operating expenditures 5,499 4,949 550 Total 22,636 22,085 551 Main Street: Salaries and employee benefits 64,986 64,839 147 Operating expenditures 9,085 5,411 3,674	Salaries and employee benefits	198,628	198,186	442
Total 211,618 208,514 3,104 Finance: Salaries and employee benefits 207,760 206,635 1,125 Operating expeditures 80,235 76,065 4,170 Total 287,995 282,700 5,295 Legal: 17,137 17,136 1 Operating expenditures 5,499 4,949 550 Total 22,636 22,085 551 Main Street: Salaries and employee benefits 64,986 64,839 147 Operating expenditures 9,085 5,411 3,674		12,990	10,328	2,662
Salaries and employee benefits 207,760 206,635 1,125 Operating expeditures 80,235 76,065 4,170 Total 287,995 282,700 5,295 Legal: Salaries and employee benefits 17,137 17,136 1 Operating expenditures 5,499 4,949 550 Total 22,636 22,085 551 Main Street: Salaries and employee benefits 64,986 64,839 147 Operating expenditures 9,085 5,411 3,674		211,618	208,514	3,104
Operating expeditures 80,235 76,065 4,170 Total 287,995 282,700 5,295 Legal: Salaries and employee benefits 17,137 17,136 1 Operating expenditures 5,499 4,949 550 Total 22,636 22,085 551 Main Street: Salaries and employee benefits 64,986 64,839 147 Operating expenditures 9,085 5,411 3,674	Finance:			
Total 287,995 282,700 5,295 Legal: Salaries and employee benefits 17,137 17,136 1 Operating expenditures 5,499 4,949 550 Total 22,636 22,085 551 Main Street: Salaries and employee benefits 64,986 64,839 147 Operating expenditures 9,085 5,411 3,674	Salaries and employee benefits	207,760	206,635	1,125
Legal: 17,137 17,136 1 Operating expenditures 5,499 4,949 550 Total 22,636 22,085 551 Main Street: Salaries and employee benefits 64,986 64,839 147 Operating expenditures 9,085 5,411 3,674	Operating expeditures	80,235	76,065	4,170
Salaries and employee benefits 17,137 17,136 1 Operating expenditures 5,499 4,949 550 Total 22,636 22,085 551 Main Street: Salaries and employee benefits 64,986 64,839 147 Operating expenditures 9,085 5,411 3,674	Total	287,995	282,700	5,295
Operating expenditures 5,499 4,949 550 Total 22,636 22,085 551 Main Street: Salaries and employee benefits 64,986 64,839 147 Operating expenditures 9,085 5,411 3,674	Legal:			
Main Street: 22,636 22,085 551 Salaries and employee benefits 64,986 64,839 147 Operating expenditures 9,085 5,411 3,674	Salaries and employee benefits	17,137	17,136	1
Main Street: Salaries and employee benefits 64,986 64,839 147 Operating expenditures 9,085 5,411 3,674	Operating expenditures	5,499	4,949	550
Salaries and employee benefits 64,986 64,839 147 Operating expenditures 9,085 5,411 3,674	Total	22,636	22,085	551
Operating expenditures 9,085 5,411 3,674	Main Street:			
Operating expenditures 9,085 5,411 3,674	Salaries and employee benefits	64,986	64,839	147
Total 74,071 70,250 3,821		9,085	5,411	3,674
	Total	74,071	70,250	3,821

	Final Budget	Actual	Variance Over/Under
Economic Development:		<u>.</u>	
Salaries and employee benefits	97,092	96,723	369
Operating expenditures	117,115	80,338	36,777
Total	214,207	177,061	37,146
Planning and Zoning:			
Salaries and employee benefits	74,131	73,986	145
Operating expenditures	85,825	44,516	41,309
Total	159,956	118,502	41,454
Public Buildings:			
Operating expenditures	72,675	59,708	12,967
Total general government	1,408,415	1,279,270	129,145
Public Safety:			
Police Department:			
Salaries and employee benefits	1,340,069	1,168,641	171,428
Operating expenditures	134,625	117,453	17,172
Capital outlay	143,140	105,725	37,415
Total	1,617,834	1,391,819	226,015
Fire Department:			
Salaries and employee benefits	366,562	349,684	16,878
Operating expenditures	247,178	226,471	20,707
Capital outlay	56,318	56,256	62
Total	670,058	632,411	37,647
Coronavirus Relief Funds:			
Operating expenditures	161,115	161,115	
Total public safety	2,449,007	2,185,345	263,662
Transportation:			
Garage:			
Salaries and benefits	50,229	49,991	238
Operating expenditures	21,880	19,252	2,628
Total	72,109	69,243	2,866

	Final Budget	Actual	Variance Over/Under
Streets and Highways:			
Salaries and benefits	278,251	261,295	16,956
Operating expenditures	151,623	124,554	27,069
Capital outlay	78,877	<u> </u>	78,877
Total	508,751	385,849	122,902
Powell Bill:			
Salaries and benefits	6,200	-	6,200
Operating expenditures	84,300	28,098	56,202
Capital outlay	14,500	<u>-</u>	14,500
Total	105,000	28,098	76,902
Airport:			
Operating expenditures	227,826	223,255	4,571
Capital outlay	30,900	30,834	66
Total	258,726	254,089	4,637
Total transportation	944,586	737,279	207,307
Environmental Protection:			
Operating expenditures	226,379	220,593	5,786
Cemetery:			
Operating expenditures	27,320	26,011	1,309
Total environmental protection	253,699	246,604	7,095
Cultural and Recreational: Recreation:			
Salaries and benefits	460,233	429,706	30,527
Operating expenditures	348,234	306,068	42,166
Purchased for resell	10,500	6,012	4,488
Capital outlay	71,200	19,747	51,453
Total	890,167	761,533	128,634
Library:			
Operating expenditures	83,154	83,141	13
Total cultural and recreational	973,321	844,674	128,647

	Final Budget	Actual	Variance Over/Under
Debt Service:			
Principal retirement	67,467	67,467	-
Interest and fees	3,237	3,237	<u>-</u> _
Total	70,704	70,704	
Total expenditures	6,099,732	5,363,876	735,856
Revenues over (under) expenditures	23,211	1,235,974	1,212,763
Other Financing Sources (Uses):			
Transfer to capital projects funds	(288,049)	(83,049)	205,000
Appropriated fund balance	264,838		(264,838)
Total other financing sources (uses)	(23,211)	(83,049)	(59,838)
Net change in fund balance	\$ -	1,152,925	\$ 1,152,925
Fund Balance:			
Beginning of year - July 1		3,371,881	
Restatement		250,000	
Beginning of year - restated		3,621,881	
Reconciliation from Budgetary Basis to Modified Accrual Basis:			
Current year loan receivable		250,000	
Current year loan receivable repayments		(15,625)	
End of year - June 30		\$ 4,759,181	

MAJOR CAPITAL PROJECT FUND AIRPORT CAPITAL PROJECTS ORDINANCE FUND SCHEDULE OF REVENUES AND EXPENDITURES -BUDGET AND ACTUAL FROM INCEPTION AND FOR THE YEAR ENDED JUNE 30, 2021

	Project Authorization			Prior Years		Current Year		Total to Date		Variance Over/Under	
Revenues:											
Restricted intergovernmental revenues:											
DOT Aviation grants	\$	4,797,986	\$	4,389,892	\$	467,558	\$	4,857,450	\$	59,464	
State Aid to Airport Block grant		786,493		_		64,736		64,736		(721,757)	
Total revenues		5,584,479		4,389,892		532,294	_	4,922,186		(662,293)	
Expenditures:											
Capital outlay		6,804,052		4,650,252		554,151		5,204,403		1,599,649	
Revenues over (under) expenditures	_	(1,219,573)	_	(260,360)		(21,857)		(282,217)		937,356	
Other Financing Sources (Uses):											
Transfers:											
Operating transfers from General Fund		1,219,573		490,786		83,049		573,835		(645,738)	
Operating transfers (to) General Fund				(204,445)	_	<u>-</u>		(204,445)		(204,445)	
Total other financing sources (uses)	_	1,219,573		286,341		83,049		369,390	_	(850,183)	
Net change in fund balance	\$		\$	25,981	\$	61,192	\$	87,173	\$	87,173	

MUNICIPAL SERVICE DISTRICT FUND SCHEDULE OF REVENUES, EXPENDITURES, AND CHANGES IN FUND BALANCE - BUDGET AND ACTUAL FOR THE YEAR ENDED JUNE 30, 2021

	Budget		Actual		Variance Over/Under	
Revenues:						
Ad valorem taxes	\$	14,200	\$	13,102	\$	(1,098)
Miscellaneous		-		2,547		2,547
Restricted intergovernmental revenues		23,668		23,668		_
Total revenues		37,868		39,317		1,449
Expenditures:						
Economic and physical development		50,868		39,164		11,704
Revenues over (under) expenditures		(13,000)		153		13,153
Other Financing Sources (Uses):						
Appropriated fund balance		13,000		<u> </u>		(13,000)
Net change in fund balance	\$			153	\$	153
Fund Balance:						
Beginning of year - July 1				15,561		
End of year - June 30			\$	15,714		

WATER FUND SCHEDULE OF REVENUES AND EXPENDITURES BUDGET AND ACTUAL (NON-GAAP) FOR THE YEAR ENDED JUNE 30, 2021

	Budget	Actual	Variance Over/Under	
Revenues:				
Operating revenues:				
Water sales and sewer charges	\$ 1,275,604	\$ 1,376,755	\$ 101,151	
Water and sewer connections	5,000	13,910	8,910	
Reconnection and late fees	27,000	36,179	9,179	
Miscellaneous	19,000	37,414	18,414	
Total operating revenues	1,326,604	1,464,258	137,654	
Non-operating revenues:				
Contribution from YVSA	169,470	169,470	-	
Interest earnings	7,523	2,044	(5,479)	
Total non-operating revenues	176,993	171,514	(5,479)	
Total revenues	1,503,597	1,635,772	132,175	
Expenditures:				
Operating expenditures:				
Non-departmental:				
Operating expenditures	66,100	15,717	50,383	
Capital outlay	30,257		30,257	
Total non-departmental	96,357	15,717	80,640	
Administration and billing:				
Salaries and employee benefits	69,170	68,092	1,078	
Operating expenditures	21,370	19,688	1,682	
Total administration and billing	90,540	87,780	2,760	
Water operations:				
Salaries and employee benefits	212,135	207,787	4,348	
Operating expenditures	666,124	609,012	57,112	
Capital outlay	70,000	59,286	10,714	
Total water operations	948,259	876,085	72,174	
Debt service:				
Principal	343,418	228,084	115,334	
Interest and fees	52,998	52,998		
Total debt service	396,416	281,082	115,334	
Total operating expenditures	1,531,572	1,260,664	270,908	

WATER FUND SCHEDULE OF REVENUES AND EXPENDITURES BUDGET AND ACTUAL (NON-GAAP) FOR THE YEAR ENDED JUNE 30, 2021

	Budget	Actual	Variance Over/Under
Revenues over (under) expenditures	(27,975)	375,108	403,083
Other Financing Sources (Uses):			
Transfers from capital project fund	-	20,810	
Appropriated fund balance	27,975		(27,975)
Total other financing sources (uses)	27,975	20,810	(7,165)
Revenues and other financing sources over			
(under) expenditures and other financing uses	\$ -	\$ 395,918	\$ 395,918
Reconciliation from Budgetary Basis (Modified Accrual) to Full Accrual:			
Revenues and other financing sources over			
(under) expenditures and other financing uses		\$ 395,918	}
Reconciling items:			
Principal retirement		228,084	ļ
Capital outlay		59,286)
Change in accrued vacation pay		274	
Change in accrued interest payable		2,227	•
Change in net pension liability		(22,976	5)
Deferred outflows of resources - pensions		11,806)
Deferred inflows of resources - pensions		321	
Depreciation		(255,033	5)
Decrease in long-term note receivable YVSA		(145,210))
Transfers from EF Capital Projects Funds		(20,810))
Change in net position		\$ 253,887	, -

ELKIN RAW WATER SYSTEM IMPROVEMENTS
WATER CAPITAL PROJECT FUND
SCHEDULE OF REVENUES AND EXPENDITURES BUDGET AND ACTUAL (NON-GAAP)
FROM INCEPTION AND FOR THE YEAR ENDED JUNE 30, 2021

	Au	Project uthorization		Prior Years		Current Year	Total to Date	/ariance /er/Under_
Expenditures:								
Capital outlay	\$	1,751,165	\$	1,636,668	\$		\$ 1,636,668	\$ 114,497
Revenues over (under) expenditures		(1,751,165)	_	(1,636,668)			(1,636,668)	 114,497
Other Financing Sources (Uses):								
Transfer to Water Fund		(20,810)		-		(20,810)	(20,810)	-
Loan proceeds		1,771,975	_	1,657,478		_	1,657,478	 (114,497)
Total other financing sources (uses)		1,751,165	_	1,657,478	_	(20,810)	1,636,668	 (114,497)
Net change in fund balance	\$	-	\$	20,810	\$	(20,810)	\$ -	\$ -

SCHEDULE OF AD VALOREM TAXES RECEIVABLE JUNE 30, 2021

Fiscal Year	В	Uncollected Balance July 1, 2020 Additions				Collections and Credits	Uncollected Balance June 30, 2021		
2020-2021	\$	-	\$	2,601,659	\$	2,557,042	\$	44,617	
2019-2020	Ψ	85,992	Ψ	2,001,037	Ψ	42,217	Ψ	43,775	
2018-2019		41,417		_		9,344		32,073	
2017-2018		33,963		_		6,725		27,238	
2016-2017		25,756		-		5,503		20,253	
2015-2016		18,337		-		2,042		16,295	
2014-2015		14,998		-		2,082		12,916	
2013-2014		14,781		-		1,157		13,624	
2012-2013		11,381		-		1,025		10,356	
2011-2012		7,382		-		1,377		6,005	
2010-2011		7,499		_		7,499		<u>-</u>	
Total		261,506		2,601,659	_	2,636,013		227,152	
Plus uncollected taxes on annually registered vehicles:									
2020-2021		-		201,967		201,967		-	
Prior years		4,866				1,534		3,332	
Total		4,866		201,967	_	203,501		3,332	
Total	\$	266,372	\$	2,803,626	\$	2,839,514		230,484	
Taxes receivable, MSD								2,170	
Less: Allowance for ad valorem taxes	s receivable							(106,165)	
Ad valorem taxes receivable, net							\$	126,489	
Reconcilement with Revenues: Taxes - ad valorem, General Fund Taxes - ad valorem, MSD Taxes - ad valorem, total							\$	2,833,116 13,102 2,846,218	
Reconciling items: Penalties and interest								(26,753)	
Other adjustments								(23,549)	
Discounts, releases, and refunds								36,099	
Amounts written off								7,499	
Total reconciling items								(6,704)	
Total collections and credits							\$	2,839,514	

ANALYSIS OF CURRENT TAX LEVY FOR THE YEAR ENDED JUNE 30, 2021

				Total Levy			
	Town-Wide Property Total Valuation Rate Levy		Total Levy	Property Excluding Registered Motor Vehicles	Registered Motor Vehicles		
Original Levy: Property taxed at current year's rate Motor vehicles taxed at prior year's rate	\$ 473,213,818 36,721,273	\$ 0.00550 0.00550	\$ 2,602,676 201,967	\$ 2,602,676	\$ - 201,967		
Total	509,935,091		2,804,643	2,602,676	201,967		
Discoveries	1,180,364	0.00550	6,492	6,492			
Releases Total	(1,365,273)		(7,509)				
Total property valuation	\$ 509,750,182		(1,017)	(1,017)			
Net Levy			2,803,626	2,601,659	201,967		
Uncollected taxes at June 30, 2021			44,617	44,617			
Current Year Taxes Collected			\$ 2,759,009	\$ 2,557,042	\$ 201,967		
Current Levy Collection Percentage			<u>98.41%</u>	<u>98.29%</u>	100.00%		





"A Professional Association of Certified Public Accountants and Management Consultants"

Report on Internal Control Over Financial Reporting and on Compliance and Other Matters Based on an Audit of Financial Statements Performed in Accordance with Government Auditing Standards

Independent Auditor's Report

To the Honorable Mayor and Members of the Board of Commissioners Town of Elkin, North Carolina

We have audited, in accordance with the auditing standards generally accepted in the United States of America and the standards applicable of the financial audits contained in *Government Auditing Standards* issued by the Comptroller General of the United States, the accompanying financial statements of the governmental activities, the business-type activities, the aggregate discretely presented component units, each major fund, and the aggregate remaining fund information of the Town of Elkin, North Carolina, as of and for the year ended June 30, 2021, and the related notes to the financial statements, which collectively comprise the Town's basic financial statements, and have issued our report thereon dated October 27, 2021. Our report includes a reference to other auditors who audited the financial statements of the Yadkin Valley ABC Board and the Town of Elkin Tourism Development Authority, as described in our report on the Town of Elkin Tourism Development Authority were not audited in accordance with *Government Auditing Standards*, and accordingly, this report does not include reporting on internal control over financial reporting or instances of reportable non-compliance associated with the Yadkin Valley ABC Board and the Town of Elkin Tourism Development Authority.

Internal Control Over Financial Reporting

In planning and performing our audit of the financial statements, we considered the Town of Elkin's internal control over financial reporting (internal control) as a basis for designing audit procedures that are appropriate in the circumstances for the purpose of expressing our opinions on the financial statements, but not for the purpose of expressing an opinion on the effectiveness of the Town of Elkin's internal control. Accordingly, we do not express an opinion on the effectiveness of the Town's internal control.

Our consideration of internal control was for the limited purpose described in the first paragraph of this section and was not designed to identify all deficiencies in internal control that might be material weaknesses or significant deficiencies and therefore, material weaknesses or significant deficiencies may exist that have not been identified. However, as described in the accompanying Schedule of Findings, Responses, and Questioned Costs, we did identify certain deficiencies in internal control that we consider to be material weaknesses and significant deficiencies.

A deficiency in internal control exists when the design or operation of a control does not allow management or employees, in the normal course of performing their assigned functions, to prevent, or detect and correct, misstatements on a timely basis. A material weakness is a deficiency, or a combination of deficiencies, in internal control such that there is a reasonable possibility that a material misstatement of the entity's financial statements will not be prevented, or detected and corrected, on a timely basis. We consider the deficiency described in the accompanying Schedule of Findings, Responses, and Questioned Costs as item 2021-002 to be a material weakness.

A *significant deficiency* is a deficiency, or a combination of deficiencies, in internal control that is less severe than a material weakness, yet important enough to merit attention by those charged with governance. We consider the deficiency described in the accompanying Schedule of Findings, Responses, and Questioned Costs as item 2021-001 to be a significant deficiency.

Compliance and Other Matters

As part of obtaining reasonable assurance about whether the Town of Elkin's financial statements are free from material misstatement, we performed tests of its compliance with certain provisions of laws, regulations, contracts, and grant agreements, noncompliance with which could have a direct and material effect on the financial statements. However, providing an opinion on compliance with those provisions was not an objective of our audit, and accordingly, we do not express such an opinion. The results of our tests disclosed no instances of noncompliance or other matters that are required to be reported under *Government Auditing Standards*.

Town of Elkin's Responses to Findings

The Town of Elkin's responses to the findings identified in our audit are described in the accompanying Corrective Action Plan. The Town of Elkin's responses were not subjected to the auditing procedures applied in the audit of the financial statements and, accordingly, we express no opinion on them.

Purpose of this Report

The purpose of this report is solely to describe the scope of our testing of internal control and compliance and the result of that testing, and not to provide an opinion on the effectiveness of the entity's internal control or on compliance. This report is an integral part of an audit performed in accordance with *Government Auditing Standards* in considering the entity's internal control and compliance. Accordingly, this communication is not suitable for any other purpose.

Martin Starnes & Associates, CPAs, P.A.

Martin Starnes & associates, CPas, P.a.

Hickory, North Carolina

October 27, 2021



"A Professional Association of Certified Public Accountants and Management Consultants"

Report on Compliance for Each Major State Program; Report on Internal Control Over Compliance; Required by the Uniform Guidance and the State Single Audit Implementation Act

Independent Auditor's Report

To the Honorable Mayor and Members of the Board of Commissioners Town of Elkin, North Carolina

Report on Compliance for Each Major State Program

We have audited the Town of Elkin, North Carolina's, compliance with the types of compliance requirements described in the *Audit Manual for Governmental Auditors in North Carolina*, issued by the Local Government Commission, that could have a direct and material effect on each of the Town of Elkin's major state programs for the year ended June 30, 2021. The Town of Elkin's major state program is identified in the summary of auditor's results section of the accompanying Schedule of Findings, Responses, and Questioned Costs.

Management's Responsibility

Management is responsible for compliance with state statutes, regulations, and the terms and conditions of its state awards applicable to its state programs.

Auditor's Responsibility

Our responsibility is to express an opinion on compliance for each of the Town of Elkin's major state programs based on our audit of the types of compliance requirements referred to above. We conducted our audit of compliance in accordance with auditing standards generally accepted in the United States of America; the standards applicable to financial audits contained in *Government Auditing Standards*, issued by the Comptroller General of the United States; applicable sections of Title 2 *U.S. Code of Federal Regulations Part 200, Uniform Administrative Requirements, Cost Principles, and Audit Requirements for Federal Awards* (Uniform Guidance), as described in the *Audit Manual for Governmental Auditors in North Carolina*, and the State Single Audit Implementation Act. Those standards, the Uniform Guidance, and the State Single Audit Implementation Act require that we plan and perform the audit to obtain reasonable assurance about whether non-compliance with the types of compliance requirements referred to above that could have a direct and material effect on a major state program occurred. An audit includes examining, on a test basis, evidence about the Town of Elkin's compliance with those requirements and performing such other procedures, as we considered necessary in the circumstances.

We believe that our audit provides a reasonable basis for our opinion on compliance for each major state program. However, our audit does not provide a legal determination of the Town of Elkin's compliance.

Opinion on Each Major State Program

In our opinion, the Town of Elkin complied, in all material respects, with the types of compliance requirements referred to above that could have a direct and material effect on its major state program for the year ended June 30, 2021.

Report on Internal Control Over Compliance

Management of the Town of Elkin is responsible for establishing and maintaining effective internal control over compliance with the types of compliance requirements referred to above. In planning and performing our audit of compliance, we considered the Town of Elkin's internal control over compliance with the types of requirements that could have a direct and material effect on each major state program to determine the types of auditing procedures that are appropriate in the circumstances for the purpose of expressing an opinion on compliance for each major state program and to test and report on internal control over compliance in accordance with Uniform Guidance, but not for the purpose of expressing an opinion on the effectiveness of internal control over compliance. Accordingly, we do not express an opinion on the effectiveness of the Town of Elkin's internal control over compliance.

A deficiency in internal control over compliance exists when the design or operation of a control over compliance does not allow management or employees, in the normal course of performing their assigned functions, to prevent, or detect and correct, non-compliance with a type of compliance requirement of a state program on a timely basis. A material weakness in internal control over compliance is a deficiency, or a combination of deficiencies, in internal control over compliance, such that there is a reasonable possibility that material non-compliance with a type of compliance requirement of a state program will not be prevented, or detected and corrected, on a timely basis. A significant deficiency in internal control over compliance is a deficiency, or combination of deficiencies, in internal control over compliance with a type of compliance requirement of a state program that is less severe than a material weakness in internal control over compliance, yet important enough to merit attention by those charged with governance.

Our consideration of internal control over compliance was for the limited purpose described in the first paragraph of this section and was not designed to identify all deficiencies in internal control over compliance that might be significant deficiencies or material weaknesses. We did not identify any deficiencies in internal control over compliance that we consider to be material weaknesses. However, material weaknesses may exist that have not been identified.

The purpose of this report on internal control over compliance is solely to describe the scope of our testing of internal control over compliance and the results of that testing based on the requirements of Uniform Guidance. Accordingly, this report is not suitable for any other purpose.

Martin Starnes & Associates, CPAs, P.A.

Martin Starnes & associated, CPas, P.a.

Hickory, North Carolina

October 27, 2021

SCHEDULE OF FINDINGS, RESPONSES, AND QUESTIONED COSTS FOR THE YEAR ENDED JUNE 30, 2021

1. Summary of Auditor's Results

Financial Statements

Type of auditor's report issued on whether the financial statements audited were prepared in accordance with GAAP:	Unmodified	
Internal control over financial reporting:		
• Material weakness(es) identified?	X Yes	No
• Significant deficiency(ies) identified?	X Yes	None reported
Non-compliance material to financial statements noted?	Yes <u>X</u>	No
State Awards		
Internal control over major state programs:		
• Material weakness(es) identified?	YesX	No
• Significant deficiency(ies) identified?	YesX	None reported
Type of auditor's report issued on compliance for major state programs:	Unmodified	
Any audit findings disclosed that are required to be reported in accordance with the State Single Audit Implementation Act?	YesX	No
Identification of major state program:		
State Aid to Airports Program		

SCHEDULE OF FINDINGS, RESPONSES, AND QUESTIONED COSTS FOR THE YEAR ENDED JUNE 30, 2021

2. Findings Related to the Audit of the Basic Financial Statements

Finding 2021-001

Significant Deficiency

Criteria: Management should have a system of internal controls that limits the same personnel from having access to assets and having access to the general ledger and reducing the likelihood of errors in financial reporting.

Condition: Controls over journals entries have been designed but not properly implemented. Journal entries are being entered without the proper approval and review.

Effect: Lack of proper implementation of internal control policies greatly increases the risk of an error or irregularity going undetected and can result in improper financial reporting.

Cause: There are a limited number of personnel for certain functions. The Town's internal control system with respect to journal entries is not implemented.

Identification of Repeat Finding: This is a repeat finding from the immediate previous audit, 2020-001.

Recommendation: This combination of duties significantly increases the chances of an error or irregularity going undetected. Some of these functions should be segregated among other employees to protect the assets of the Town. The Town should strengthen the internal controls over the journal entries function, limit duties and general ledger write-access to certain individuals as much as possible to implement segregation of duties and implement an overall review process for journal entries on a regular basis.

Name of Contact Person: Dina Reavis, Finance Director

Views of Responsible Officials and Corrective Action Plan: Management concurs with the condition noted above. Please refer to the Corrective Action Plan of this report.

SCHEDULE OF FINDINGS, RESPONSES, AND QUESTIONED COSTS FOR THE YEAR ENDED JUNE 30, 2021

2. Findings Related to the Audit of the Basic Financial Statements (continued)

Finding 2021-002

Material Weakness

Criteria: Management should have a system in place to reduce the likelihood of errors in financial reporting. This includes identifying all necessary adjustments to the Town's general ledger to conform to accounting principles generally accepted in the United States of America and generally accepted governmental accounting standards.

Condition: During the fiscal year ended June 30, 2021, the Town determined that certain revenues related to long-term note receivables were not properly recognized in the prior year and that certain capital assets were not properly added in the year of acquisition. Beginning capital asset balances and related net position balances have been adjusted for that reporting error for governmental-type activities. A significant audit adjustment is a proposed correction of the basic financial statements. The existence of such material adjustments indicates that the Town's system of controls did not detect and prevent such errors. We have provided management with a report of those adjustments.

Effect: For the statement affected, the prior year financial statements were misstated.

Cause: Incomplete capital asset listings for prior year and exclusion of revenues related to long-term receivables

Identification of Repeat Finding: This is a repeat finding from the immediate previous audit, 2020-002.

Recommendation: Annual review of capital asset listing and revenue accruals should be completed by department heads, finance director, and town manager for accuracy and completeness to prevent prior period adjustments in the future.

Name of Contact Person: Dina Reavis, Finance Director

Views of Responsible Officials and Corrective Action Plan: Management concurs with the condition noted above. Please refer to the Corrective Action Plan of this report.

SCHEDULE OF FINDINGS, RESPONSES, AND QUESTIONED COSTS FOR THE YEAR ENDED JUNE 30, 2021

3. Findings Related to the Audit of the State Awards

None reported.

TOWN MANAGERJ Brent Cornelison

MAYOR Samuel D Bishop

TOWN ATTORNEY
Raymond A Parker



COMMISSIONERS
Jeffrey C Eidson
William M Gwyn
Cicely C McCulloch
C Tommy Wheeler
Dr Skip Whitman

CORRECTIVE ACTION PLAN FOR THE YEAR ENDED JUNE 30, 2021

2. Findings Related to the Audit of the Basic Financial Statements

Significant Deficiency

Finding 2021-001

Name of Contact Person: Dina Reavis, Finance Director

Corrective Action: Management concurs with the condition noted. The Finance Director will prepare journal entries, the Town Manager will approve journal entries, and the Assistant Finance Director will post journal entries. If the Assistant Finance Director prepares the journal entry, the Town Manager will approve, and the Finance Director will post. The Finance Director will provide the Board of Commissioner a journal entry listing each month for review. The Finance Director and the Assistance Finance Director will review and sign off on the journal entry listing each month.

Proposed Completion Date: The Board will implement the above procedure immediately.

TOWN MANAGER J Brent Cornelison

MAYOR Samuel D Bishop

TOWN ATTORNEYRaymond A Parker



COMMISSIONERS
Jeffrey C Eidson
William M Gwyn
Cicely C McCulloch
C Tommy Wheeler
Dr Skip Whitman

CORRECTIVE ACTION PLAN FOR THE YEAR ENDED JUNE 30, 2021

Material Weakness

Finding 2021-002

Name of Contact Person: Dina Reavis, Finance Director

Corrective Action: Management concurs with the condition noted. The Finance Director and Assistant Finance Director will test and review all assets on the asset listing each year to make sure all assets are listed in the correct asset category before posting accumulated depreciation and depreciation expense. The Finance Director will assess any new long-term notes receivable and properly recognize them as revenues when recorded.

Proposed Completion Date: The Board will implement the above procedure immediately.

SCHEDULE OF PRIOR YEAR AUDIT FINDINGS FOR THE YEAR ENDED JUNE 30, 2021

Finding: 2020-001

Status: Modified and repeated as Finding 2021-001.

Finding: 2020-002

Status: Modified and repeated as Finding 2021-002.

Finding: 2020-003 Status: Corrected.

SCHEDULE OF EXPENDITURES OF FEDERAL AND STATE AWARDS FOR THE YEAR ENDED JUNE 30, 2021

Grantor/Pass-Through Grantor/Program Title	Federal AL Number	State Pass-Through or Grantor's Number	Federal (Direct and Pass-Through) Expenditures	State Expenditures	Passed-Through to Subrecipients
Federal Awards:					
U.S. Department of Treasury					
Passed through the North Carolina Office of State Budget and Management					
North Carolina Pandemic Recovery Office					
Passed through Surry County	21.010	00.04.00	6 161.115	6	6
Coronavirus Relief Fund	21.019	02-84-02	\$ 161,115		<u>s -</u>
Total U.S. Department of Treasury			161,115		
U.S. Department of Homeland Security Direct Program:					
Federal Emergency Management Agency:					
Direction of the Control of the Cont	97.036	FEMA-4412-DR-NC	5.007		-
Disaster Grants - Public Assistance (Presidentially Declared Disasters) - Tropical Storm Michael	97.083	EMW-2015-FF-00415	5,897 94,074	-	
Staffing for Adequate Fire and Emergency Response (SAFER)	97.083	EWIW-2013-FF-00413	99,971		
Total U.S. Department of Homeland Security			77,771		<u></u>
U.S. Department of Transportation Federal Aviation Administration:					
Passed through the North Carolina Department of Transportation					
Airport Improvement Program - Land Acquisition	20.106		4,657	-	-
Airport Improvement Program - Wildlife Fence Phase 1	20.106	36237.54.15.1	60,484	6,720	-
COVID-19 CARES - Airport Improvement Program	20.106	36237.54.14.2	<u>30,000</u> 95,141	6,720	
Total U.S. Department of Transportation			93,141	0,720	
Appalachian Regional Commission					
Passed through the N.C. State University					
Appalachian Research, Technical Assistance, and Demonstration Projects	23.011	NC-19505-20	4,040		
Total Federal Awards			360,267	6,720	
State Awards:					
N.C. Department of Transportation					
Non-State System Street-Aid Allocation (Powell Bill)			-	28,098	-
State Aid to Airports Program - Apron Expansion Design/Bid Phase Services Project		36244.68.4.1	-	52,804	-
State Aid to Airports Program - 200' Runway Safety Area Runway 7 End Project		36244.68.3.1	_	417,823	_
Total N.C. Department of Transportation				498,725	
Town The Department of Transportation					
N.C. Department of Agriculture & Consumer Services					
North Carolina Tobacco Trust Fund Commission				23,668	
Total N.C. Department of Agriculture & Consumer Services				23,668	
Total State Awards			_	522,393	_
I otal State Awards				322,373	
Total Federal and State Awards			\$ 360,267	\$ 529,113	<u> </u>

Notes to the Schedule of Expenditures of Federal and State Financial Awards

Basis of Presentation

The accompanying Schedule of Expenditures of Federal and State Awards (SEFSA) includes the federal and state grant activity of the Town of Elkin under the programs of the federal government and the State of North Carolina for the year ended June 30, 2021. The information in this SEFSA is presented in accordance with the requirements of Title 2 U.S. Code of Federal Regulations Part 200, Uniform Administrative Requirements, Cost Principles, and Audit Requirements for Federal Awards and the State Single Audit Implementation Act. Because the Schedule presents only a selected portion of the operations of the Town of Elkin, it is not intended to and does not present the financial position, changes in net position or cash flows of the Town of Elkin.

Summary of Significant Accounting Policies

Expenditures reported in the SEFSA are reported on the modified accrual basis of accounting. Such expenditures are recognized following the cost principles contained in Uniform Guidance, wherein certain types of expenditures are not allowable or are limited as to reimbursement.

The Town has elected not to use the 10-percent de minimis indirect cost rate as allowed under the Uniform Guidance.